



CONNECTICUT AVENUE SECURITIES TRUST 2019-R05 Issuer

Fannie Mae Trustor, Administrator and Master Servicer

CONNECTICUT AVENUE SECURITIES, SERIES 2019-R05

\$993,156,000 (Approximate) **Confidential Term Sheet**

REVISED

July 26, 2019

Wells Fargo Bank, N.A. Indenture Trustee, Exchange Administrator and Custodian

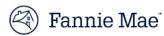
> U.S. Bank Trust National Association Delaware Trustee



Morgan Stanley

Structuring Lead and Joint Bookrunner

Co-Lead Manager and Joint Bookrunner



THE SECURITIES ARE BEING ISSUED BY CONNECTICUT AVENUE SECURITIES TRUST 2019-R05 (THE "ISSUER") AND ARE OBLIGATIONS OF THE ISSUER. THE SECURITIES ARE NOT GUARANTEED BY, AND ARE NOT DEBTS OR OBLIGATIONS OF, FANNIE MAE, THE UNITED STATES OR ANY AGENCY OR INSTRUMENTALITY OF THE UNITED STATES. THE SECURITIES HAVE NOT BEEN AND WILL NOT BE REGISTERED UNDER THE SECURITIES ACT OF 1933, AS AMENDED (THE "SECURITIES ACT"), OR THE LAWS OF ANY OTHER STATE OR JURISDICTION. This document has been prepared by Barclays Capital Inc. ("Barclays") for information purposes only. This document is an indicative summary of the terms and conditions of the securities described herein and may be amended, superseded or replaced by subsequent summaries, and will be superseded by the applicable offering document(s), which will set out the final terms and conditions of the securities.

This document will not constitute an underwriting commitment, an offer of financing, an offer to sell or the solicitation of an offer to buy any securities described herein, which will be subject to the internal approvals of Barclays, Morgan Stanley & Co. LLC ("Morgan Stanley"), BNP Paribas Securities Corp. ("BNP"), BofA Securities, Inc. ("BofA Merrill Lynch"), Citigroup Global Markets Inc. ("Citigroup"), and Goldman Sachs & Co. LLC ("Goldman Sachs" and, together with Barclays, Morgan Stanley, BNP, BofA Merrill Lynch and Citigroup, the "Initial Purchasers"). No transaction or services related thereto is contemplated without the Initial Purchasers' subsequent formal agreement. The Initial Purchasers are not acting as fiduciaries, advisors or agents. Prior to entering into any transaction, you should determine, without reliance upon the Initial Purchasers or their affiliates, the economic risks and merits, as well as the legal, tax and accounting characterizations and consequences of the transaction, and independently determine that you are able to assume these risks. The Initial Purchasers accept no liability whatsoever for any consequential losses arising from the use of this document or reliance on the information contained herein.

None of the Initial Purchasers, Fannie Mae or the Issuer guarantees the accuracy or completeness of information which is contained in this document and which is stated to have been obtained from or is based upon trade and statistical services or other third party sources. Any data on past performance, modeling or back-testing contained herein is no indication of future performance. No representation is made as to the reasonableness of the assumptions made within or the accuracy or completeness of any modeling or back-testing or any other information contained herein. All opinions and estimates are given as of the date hereof and are subject to change and none of the Initial Purchasers, Fannie Mae or the Issuer assumes any obligation to update this document to reflect any such changes. The value of any investment may fluctuate as a result of market changes. The information herein is not intended to predict actual results and no assurances are given with respect thereto. Nothing herein will be deemed to constitute investment, legal, tax, financial, accounting or other advice.

The Initial Purchasers, their affiliates and the individuals associated therewith may (in various capacities) have positions or deal in transactions or securities (or related derivatives) identical or similar to those described herein.

Notwithstanding anything herein to the contrary, each recipient hereof (and their employees, representatives, and other agents) may disclose to any and all persons, without limitation of any *This is a Confidential Preliminary Term Sheet. All terms and statements are subject to change.*



Fannie Mae[®]

Connecticut Avenue Securities, Series 2019-R05 CONFIDENTIAL PRELIMINARY TERM SHEET

kind from the commencement of discussions, the U.S. federal and state income tax treatment and tax structure of the proposed transaction described herein and all materials of any kind (including opinions or other tax analyses) that are provided relating to such tax treatment and tax structure. For this purpose, "tax structure" is limited to facts relevant to the U.S. federal and state income tax treatment of the proposed transaction described herein and does not include information relating to the identity of the parties, their affiliates, agents or advisors.

THIS DOCUMENT DOES NOT DISCLOSE ALL THE RISKS AND OTHER SIGNIFICANT ISSUES RELATED TO AN INVESTMENT IN THE SECURITIES. PRIOR TO INVESTING IN THE SECURITIES, POTENTIAL INVESTORS SHOULD READ THE FINAL OFFERING MEMORANDUM RELATING TO THE SECURITIES AND ENSURE THAT THEY FULLY UNDERSTAND THE TERMS OF THE SECURITIES AND ANY APPLICABLE RISKS.

This document is confidential, and no part of it may be reproduced, distributed or transmitted without the prior written permission of the Initial Purchasers.



CLASS 1M-1, CLASS 1M-2 and CLASS 1B-1 NOTES* \$993,156,000** (Approximate)

	Approximate Initial Cla or Class Notional		Expected Approximate			Expected	Principal Payment	Interest		
Class or Interest	Amount Issued	Reference Tranches	Initial Credit Support (%)	Interest Rate ⁽²⁾	Expected Ratings (S&P/KBRA)	WAL (yrs) ⁽¹⁾	Window (mos) ⁽¹⁾	Accrual Basis	Maturity Date ⁽³⁾	Class or Interest Type
1A-H ⁽⁴⁾⁽⁵⁾	Reference Tranche Only	\$22,654,936,841	4.65% ⁽⁵⁾		Referen	ce Tranche On	ly			Senior
1M-1* ⁽⁶⁾	\$225,717,000		3.65%	1mL +%	BBB+ (sf) / BBB+ (sf)	1.61	1 – 32	Actual/360	July 2039	Mezzanine
1M-1H ⁽⁴⁾	Reference Tranche Only	\$11,880,659	3.65%	3.65% Reference Tranche Only			Mezzanine			
1M-2A ⁽⁶⁾⁽⁷⁾	\$180,574,000		2.85%	1mL +%	BBB (sf) / BBB (sf)	3.62	32 - 56	Actual/360	July 2039	Mezzanine
1M-AH ⁽⁴⁾	Reference Tranche Only	\$9,504,128	2.85%		Referen	ce Tranche On	ly			Mezzanine
$1M-2B^{(6)(7)}$	\$180,574,000		2.05%	1mL +%	BB+ (sf) / BBB- (sf)	5.87	56 - 84	Actual/360	July 2039	Mezzanine
1M-BH ⁽⁴⁾	Reference Tranche Only	\$9,504,128	2.05%		Referen	ce Tranche On	ly			Mezzanine
1M-2C ⁽⁶⁾⁽⁷⁾	\$180,574,000		1.25%	1mL +%	B+(sf)/BB(sf)	6.97	84 - 84	Actual/360	July 2039	Mezzanine
1M-CH ⁽⁴⁾	Reference Tranche Only	\$9,504,128	1.25%		Referen	ce Tranche On	ly			Mezzanine
1M-2* ⁽⁷⁾	\$541,722,000		1.25%	1mL +%	B+(sf) / BB(sf)	5.48	32 - 84	Actual/360	July 2039	RCR/Mezzanine
1B-1* ⁽⁶⁾⁽⁷⁾	\$225,717,000		0.25%	1mL +%	NR / NR	6.97	84 - 84	Actual/360	July 2039	Subordinate
1B-1H ⁽⁴⁾	Reference Tranche Only	\$11,880,659	0.25%	5% Reference Tranche Only			Subordinate			
1B-2H ⁽⁴⁾	Reference Tranche Only	\$59,399,414	0.00%	$1mL + 15.00\%^{(8)}$		Reference '	Tranche Only			Subordinate
X-IO ⁽⁹⁾	(9)				(9)					Excess IO
R ⁽¹⁰⁾	\$0		No Payment Residual							
RL ⁽¹⁰⁾	\$0		No Payment Residual							
Total	\$002 156 000**	\$22,766,600,057								

Total: \$993,156,000** \$22,766,609,957

* Offered on the Closing Date (the "Offered Notes").

** Including only Offered Notes.

Holders of certain Classes may exchange them for Classes of the corresponding Classes of Related Combinable and Recombinable Notes (the "RCR Notes") to be delivered at the time of exchange. The Classes of RCR Notes are the Class 1M-2, Class 1A-I1, Class 1A-I2, Class 1A-I3, Class 1A-I4, Class 1E-A1, Class 1E-A2, Class 1E-A3, Class 1E-A4, Class 1B-I1, Class 1B-I2, Class 1B-I3, Class 1B-I4, Class 1E-B1, Class 1E-B2, Class 1E-B3, Class 1E-B4, Class 1C-I1, Class 1C-I2, Class 1C-I3, Class 1C-I4, Class 1E-C1, Class 1E-C2, Class 1E-C3, Class 1E-C4, Class 1E-D1, Class 1E-D2, Class 1E-D3, Class 1E-D4, Class 1E-D5, Class 1E-F1, Class 1E-F2, Class 1E-F3, Class 1E-F4, Class 1E-F5, Class 1-J1, Class 1-J2, Class 1-J3, Class 1-J4, Class 1-K1, Class 1-K2, Class 1-K3, Class 1-K4, Class 1-X1, Class 1-X2, Class 1-X4, Class 1-Y1, Class 1-Y2, Class 1-Y3, Class 1-Y4, Class 1M-2Y, Class 1M-2X, Class 1B-1X Notes. For a more detailed description of the RCR Notes, see Schedule I hereto.



Information is preliminary and subject to final collateral and legal review. The analyses, calculations and valuations herein are based on certain assumptions and data provided by third parties that may vary from the actual characteristics of the final collateral. Investors should rely on the information contained in the final offering memorandum.

- (1) The principal amounts and notional amounts presented in this term sheet are approximate and subject to a +/- 5% variance. Weighted average lives and principal payment windows (if applicable) with respect to the Class 1M-1 Notes, Class 1M-2A Notes, Class 1M-2B Notes, Class 1M-2C Notes, Class 1M-2 Notes and Class 1B-1 Notes (together with the additional Classes of RCR Notes set forth on Schedule I hereto, the "Notes") assume that no Credit Events or Modification Events occur, prepayments occur at the pricing speed of 10% CPR (calculated from the Closing Date), the Notes pay on the 25th day of each month beginning in August 2019 and the Early Redemption Option is exercised on the Payment Date in July 2026.
- (2) Each Class of Offered Notes will be sold at a price of par.
- (3) The Class Principal Balance of any outstanding Notes will be paid in full on the earlier to occur of the Early Redemption Date, if any, and the Maturity Date.
- (4) The Class 1A-H Reference Tranche, Class 1M-1H Reference Tranche, Class 1M-AH Reference Tranche, Class 1M-BH Reference Tranche, Class 1M-CH Reference Tranche, Class 1B-1H Reference Tranche and Class 1B-2H Reference Tranche will not have corresponding Notes and will be referenced only in connection with making calculations of payments required to be made by the Issuer and reductions and increases in the principal amounts of the Notes.
- (5) The Class 1A-H Reference Tranche will have approximate initial credit support of 4.65%, with required credit support of 5.00%.
- (6) The Class 1M-1 Notes, Class 1M-2A Notes, Class 1M-2B Notes, Class 1M-2C Notes and Class 1B-1 Notes will have corresponding Reference Tranches for the purpose of making calculations of principal payments required to be made by the Issuer and reductions and increases in the principal amounts of the Notes.
- (7) The Class 1M-2A, Class 1M-2B, Class 1M-2C and Class 1B-1 Notes are collectively referred to as the "Exchangeable Notes." The Holders of the Class 1M-2 Notes may exchange all or part of that Class for proportionate interests in the Class 1M-2A, Class 1M-2B and Class 1M-2C Notes, and vice versa. Additionally, the Holders of the Class 1M-2A, Class 1M-2B, Class 1M-2C and Class 1B-1 Notes may exchange all or part of those Classes for proportionate interests in the Classes of Related Combinable and Recombinable Notes (the "RCR Notes") in the applicable combinations set forth on Schedule I hereto, and vice versa. Holders of certain Classes of RCR Notes may further exchange all or part of those Classes for proportionate interests in other RCR Notes in the applicable combinations set forth on Schedule I hereto, and vice versa and the RCR Notes, only the Class 1M-2 and Class 1B-1 Notes are Offered Notes.



- (8) The Class 1B-2H Reference Tranche is assigned a class coupon solely for purposes of calculations in connection with the allocation of Modification Loss Amounts to the Subordinate Reference Tranches.
- (9) The X-IO Interest will be an uncertificated interest issued by the Issuer and held by Fannie Mae. The X-IO Interest will have no principal balance and will represent the entitlement on any Payment Date to the excess, if any, of (i) the amount payable in respect of the IO Q-REMIC Interest for such Payment Date over (ii) the Transfer Amount for the related Remittance Date. The X-IO Interest will not be offered.
- (10) The Class R and Class RL Certificates, which will be issued by the Issuer and retained by Fannie Mae, will constitute residual interests under U.S. Treasury regulations. The Class R and Class RL Certificates will not be offered.

Connecticut Avenue Securities, Series 2019-R05 Fannie Mae^{*} CONFIDENTIAL PRELIMINARY TERM SHEET

Transaction Overview

On the Closing Date, the Issuer will issue the Notes. The Initial Purchasers will sell the Notes and the Issuer will deliver the gross proceeds of the sale of the Notes to the Custodian for deposit in a securities account (the "Cash Collateral Account"). The Notes will be subject to the credit and principal payment risk of the related portion of a certain pool (the "Reference Pool") of residential mortgage loans (the "Reference Obligations") held in various Fannie Mae-guaranteed MBS. Except as described below, the actual cash flows from the Reference Obligations will never be paid to the holders of the Notes (the "Noteholders" or "Holders," and each, a "Noteholder" or a "Holder"). The Issuer will make monthly payments of accrued interest and periodic payments of principal to the Noteholders. The Notes will be issued at par and, except for the Interest Only RCR Notes (as defined herein) and certain other RCR Notes, will be 20-year, uncapped LIBOR-based floaters.

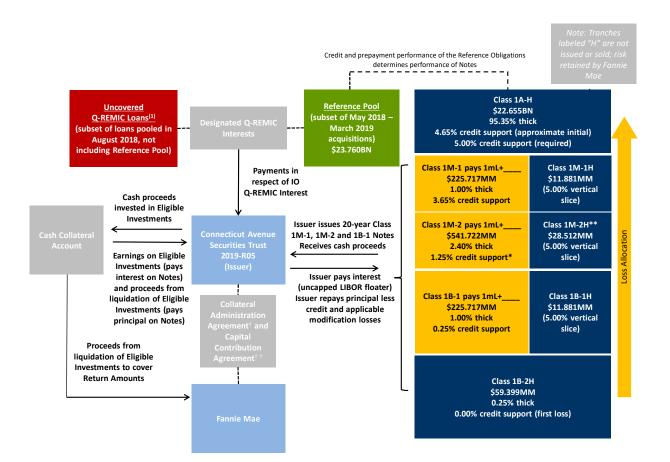
On the Termination Date, the Class Principal Balances of all outstanding Notes will be paid in full. If there are unrecovered losses on any Notes as of the Termination Date, holders of those Notes will be entitled to certain projected recovery payments on that date.

The "Offered Notes" consist of the Class 1M-1, Class 1M-2 and Class 1B-1 Notes. The transaction is structured to afford investors pass-through economic exposure to the Reference Obligations and provide Fannie Mae reimbursement for specified losses it incurs with respect to Reference Obligations that experience losses relating to Credit Events and Modification Events. Reimbursement of Fannie Mae for such specified losses is achieved in part by allowing the Issuer to reduce the outstanding Class Principal Balances of the Notes related to the designated Credit Events and Modification Events on the Reference Obligations. The occurrence of certain Credit Events or Modification Events on the Reference Obligations could result in write-downs of the Class Principal Balances of the Notes to the extent losses are realized on such Reference Obligations as a result of these events. In addition, the interest entitlement of the Notes may be subject to reduction based on the occurrence of Modification Events on these Reference Obligations to the extent losses are realized on such Reference Obligations to the extent losses are realized on these Reference Obligations to the extent losses are realized on these Reference Obligations to the extent losses are realized on these Reference Obligations to the extent losses are realized with respect thereto.

The sources of payments on the Notes consist of investment earnings and liquidation proceeds of short-term, liquid investments held in the Cash Collateral Account, amounts received by the Issuer under the Collateral Administration Agreement and Capital Contribution Agreement, and certain amounts received in respect of REMIC interests issued by separate REMIC trusts previously established by Fannie Mae and assigned by Fannie Mae to the Issuer, each as further described in this term sheet. The transaction has been structured so that the capital structure and cash flow allocations relative to principal payments of the Notes are reflective of private label senior/subordinate residential mortgage backed securities. Accordingly, the Notes may not receive allocations in respect of unscheduled principal unless target credit enhancement and delinquency percentages have been maintained. However, unlike securities in some senior/subordinate private label residential mortgage-backed securitizations, the principal payments required to be paid by the Issuer on the Notes will be based in part on the principal that is actually collected on the Reference Obligations, rather than on the entire amount of scheduled payments due on those Reference Obligations as further described herein.

Capitalized terms used in this term sheet are defined when first used or in the "GLOSSARY OF CERTAIN DEFINED TERMS."





(1) "Uncovered Q-REMIC Loans" represents a portion of the loans that were pooled in various Fannie Mae MBS trusts established in August 2018 that made REMIC elections. Such loans either (x) did not meet the Eligibility Criteria at time of acquisition and/or the Cut-Off Date or (y) would meet the Eligibility Criteria but were included in a previous Fannie Mae risk sharing transaction or are expected to be included in an alternative Fannie Mae risk sharing transaction. In no event will an Uncovered Q-**REMIC** Loan be a Reference Obligation or an uncovered Q-REMIC loan in any other Fannie Mae REMIC risk sharing transaction.

† Provides for (i) payment by Fannie Mae of Transfer Amounts (to the extent not otherwise paid from the IO Q-REMIC Interest) and any Return Reimbursement Amounts to the Issuer and (ii) payment by Issuer of Return Amounts to Fannie Mae.
†† Provides for payment by Fannie Mae of Capital Contribution Amounts to the Issuer.

Transfer Amounts are paid through to Holders in respect of interest on the Notes; Return Reimbursement Amounts are paid through to Holders in respect of principal of the Notes; portions of Capital Contributions Amounts are paid through to Holders in respect of interest on the Notes and portions are paid through to Holders in respect of principal on the Notes. * Approximate initial credit support will be 2.85% for the Class 1M-2A Notes, 2.05% for the Class 1M-2B Notes and 1.25% for the Class 1M-2C Notes.

** Shown for illustrative purposes only. Represents the sum of the Class Notional Amounts of the Class 1M-CH, Class 1M-BH and Class 1M-AH Reference Tranches. Losses are allocated to such Reference Tranches in that order.

GENERAL INFORMATION

Issuer	Connecticut Avenue Securities Trust 2019-R05, a Delaware statutory trust
Trustor, Administrator and Master Servicer	Fannie Mae
Title of Series	Connecticut Avenue Securities, Series 2019-R05
Offered Notes	Class 1M-1, Class 1M-2 and Class 1B-1 Notes
Delaware Trustee	U.S. Bank Trust National Association. Fees, expenses and indemnities of the Delaware Trustee will be paid by the Administrator.
Indenture Trustee	Wells Fargo Bank, N.A. Fees, expenses and indemnities of the Indenture Trustee will be paid by the Administrator.
Exchange Administrator	Wells Fargo Bank, N.A. The Exchange Administrator for the RCR Notes and the Exchangeable Notes will, among other duties, administer all exchanges of RCR Notes for Exchangeable Notes and vice versa, which will include receiving notices of requests for such exchanges from Noteholders, accepting the Notes to be exchanged, and giving notice to the Indenture Trustee of all such exchanges.
Custodian	Wells Fargo Bank, N.A. Pursuant to a securities account control agreement among the Issuer, the Indenture Trustee, the Custodian, the Securities Intermediary and the Administrator (the "Securities Account Control Agreement"), the Custodian will hold all Eligible Investments in the Cash Collateral Account and will serve as securities intermediary, including with respect to the Designated Q-REMIC Interests. Fees, expenses and indemnities of the Custodian will be paid by the Administrator.
Investment Agent	Wells Fargo Bank, N.A. or an affiliate thereof. Pursuant to an investment agency agreement among the Investment Agent, the Custodian, the Administrator and the Issuer (the "Investment Agency Agreement"), the Investment Agent will invest the funds in the Cash Collateral Account in Eligible Investments. The Investment Agency Agreement will set forth investment guidelines and will specify the Eligible Investments. Fees and expenses of the Investment Agent will be paid by the Administrator.

Lead Managers and Joint Bookrunners	Barclays (Structuring Lead) and Morgan Stanley (Co-Lead Manager)		
Co-Managers	BNP, BofA Merrill Lynch, Citigroup and Goldman Sachs.		
Selling Group Members	Mischler Financial Group, Inc. and Siebert Cisneros Shank & Co., L.L.C.		
Payment Date	The 25th day of each calendar month (or, if not a business day, the following business day), commencing in August 2019. The "Remittance Date" is the business day immediately preceding each Payment Date.		
Assets of the Issuer	The Cash Collateral Account (including the investments held therein), the Designated Q-REMIC Interests, the Note Distribution Account, and the rights of the Issuer under the Collateral Administration Agreement, the Capital Contribution Agreement, the Securities Account Control Agreement and the Investment Agency Agreement, all of which will be pledged to the Indenture Trustee for the benefit of Fannie Mae, as protected party under the Collateral Administration Agreement, and the Holders.		
Designated Q-REMIC Interests	REMIC regular interests issued by a Fannie Mae trust pursuant to a master trust agreement dated as of May 1, 2018.		
	The Designated Q-REMIC Interests consist of (i) one or more interest-only REMIC regular interests related to certain interest cash flows from the Reference Obligations and certain of the Uncovered Q-REMIC Loans (the "IO Q-REMIC Interest") and (ii) one or more subordinate REMIC regular interests related to the Reference Obligations (the "Subordinate Q-REMIC Interest").		
	On the Closing Date, Fannie Mae will contribute the Designated Q-REMIC Interests to the Issuer and the Issuer will pledge the Designated Q-REMIC Interests under the Indenture to the Indenture Trustee.		
	See "INVESTMENT CONSIDERATIONS — United States Federal Tax Consequences" below for a description of the related features.		
Cash Collateral Account	An account to be established on the Closing Date in the name of the Issuer. The Custodian will invest (at the direction of the Investment Agent) amounts held in the Cash Collateral Account in Eligible Investments pursuant to the Investment Agency Agreement. The Investment Agent will liquidate Eligible		
This is a Confidential Preliminary Term Sheet. All terms and statements are subject to change.			

🛞 Fannie Mae	Connecticut Avenue Securities, Series 2019-R05 CONFIDENTIAL PRELIMINARY TERM SHEET
	Investments held in the Cash Collateral Account to pay any Return Amounts due to Fannie Mae on any Remittance Date and, to the extent available after payment of such Return Amounts, deposit the proceeds in the Note Distribution Account for payment to Noteholders in respect of principal due on the Notes on the related Payment Date. Investment earnings on Eligible Investments held in the Cash Collateral Account during the related Investment Accrual Period will be deposited in the Note Distribution Account for payment to Noteholders in respect of interest; <i>provided</i> , that any investment earnings in excess of the LIBOR Interest Component for such Payment Date will be retained in the Cash Collateral Account until the Termination Date and will at no time be available for payment to Noteholders.
	The rights of the Noteholders in the Cash Collateral Account will be subordinate to Fannie Mae's right to receive Return Amounts for so long as the Notes remain outstanding.
Eligible Investments	Each of the following investments, provided such investment is scheduled to mature on or before the immediately following Remittance Date, and all cash proceeds thereof: (a) obligations issued or fully guaranteed by the U.S. government; (b) repurchase obligations involving any security that is an obligation of, or fully guaranteed by, the U.S. government or any agency or instrumentality thereof, and entered into with a depository institution or trust company (as principal) subject to supervision by U.S. federal or state banking or depository institution authorities, provided that such institution has a short- term issuer rating of 'A-1+', 'P1', 'F1+' or equivalent from a nationally recognized statistical rating organization, and further provided that if Fitch Ratings, Inc. has been engaged to provide a rating on the Rated Notes, such institution must have a short- term issuer rating of 'F1+', and further provided that if S&P Global Ratings, a Standard & Poor's Financial Services LLC Business, has been engaged to provide a rating on the Rated Notes, such institution must have a short-term issuer rating of 'A-1+'; and (c) U.S. government money market funds that are designed to meet the dual objective of preservation of capital and timely liquidity; provided, however, that in the event an investment fails to qualify under (a), (b) or (c) above, the proceeds of the sale of such investment for all purposes of the Indenture provided such liquidation proceeds are promptly reinvested in Eligible Investment for all purposes of the Indenture provided such liquidation proceeds are promptly reinvested in Eligible Investment stat qualify in accordance with one of the foregoing. With respect to money market funds, the maturity date will be determined under Rule

	cticut Avenue Securities, Series 2019-R05 DENTIAL PRELIMINARY TERM SHEET
0	2a-7 under the Investment Company Act.
	The offering memorandum will set out any additional requirements relating to Eligible Investments.
Securities Account Control Agreement	The Issuer, the Indenture Trustee, the Custodian, the Securities Intermediary and the Administrator will enter into a Securities Account Control Agreement under which the Custodian will hold all Eligible Investments in the Cash Collateral Account and will serve as securities intermediary, including with respect to the Designated Q-REMIC Interests.
Note Distribution Account	An account to be established on the Closing Date in the name of the Indenture Trustee for the benefit of the Noteholders. The Note Distribution Account will include deposits from time to time of (a) investment income earned on Eligible Investments held in the Cash Collateral Account (up to the amount of the LIBOR Interest Component for a Payment Date), (b) proceeds from the liquidation of those Eligible Investments, (c) due and payable Transfer Amounts, Capital Contribution Amounts and Return Reimbursement Amounts and (d) without duplication of the amounts set forth in clauses (a) through (c) above, other amounts payable to the Issuer in respect of the Designated Q- REMIC Interests; <i>provided</i> , that amounts payable in respect of the X-IO Interest will not be deposited in the Note Distribution Account and instead will be paid to the holder thereof.
Collateral Administration Agreement	Simultaneously with the issuance of the Notes, Fannie Mae, the Issuer and the Indenture Trustee will enter into a Collateral Administration Agreement.
	The Collateral Administration Agreement will provide that, on each Remittance Date:
	• Fannie Mae will pay to the Issuer, by deposit into the Note Distribution Account or otherwise, (a) the Transfer Amount for such Remittance Date, it being understood that the Trust Estate Yield for the related Payment Date will be deemed to satisfy, up to the amount thereof, the foregoing payment obligation of Fannie Mae and (b) the Return Reimbursement Amount, if any, for such Remittance Date; and
	• the Issuer will pay to Fannie Mae the Return Amount, if any, for such Remittance Date.



Fannie Mae[°]

Connecticut Avenue Securities, Series 2019-R05 CONFIDENTIAL PRELIMINARY TERM SHEET

The Collateral Administration Agreement is subject to early termination following the occurrence of certain events described below. The "CAA Early Termination Date" is a Payment Date that is designated as an early termination date following the occurrence of such an event or following any termination of the Capital Contribution Agreement. The occurrence of a CAA Early Termination Date will constitute an Early Redemption Date for the Notes.

The CAA Early Termination Date will be the Payment Date following the occurrence of either of the following events (each, a "CAA Early Termination Event"):

- a final SEC determination that the Issuer must register as an investment company under the Investment Company Act;
- an acceleration of the maturity of the Notes under the Indenture; or
- failure of Fannie Mae to make a required payment under the Collateral Administration Agreement, which failure continues unremedied for 30 days following receipt of written notice of such failure.

Additionally, Fannie Mae may in its sole discretion designate as the CAA Early Termination Date the Payment Date following the occurrence of any of the following events (each, a "CAA Trigger Event"):

- accounting, insurance or regulatory changes after the Closing Date that, in Fannie Mae's reasonable determination, have a material adverse effect on Fannie Mae;
- legal, regulatory or accounting requirements or guidelines that, in Fannie Mae's reasonable determination, materially affect the financial position, accounting treatment or intended benefit of or to Fannie Mae;
- a requirement, in Fannie Mae's reasonable determination after consultation with external counsel (which will be a nationally recognized and reputable law firm), that Fannie Mae or any other transaction party must register as a "commodity pool operator" under the Commodity Exchange Act;



_	• material impairment of the Fannie Mae's rights under the Collateral Administration Agreement due to the amendment or modification of any transaction document; or
	• failure of the Issuer to make a required payment under the Collateral Administration Agreement, which failure continues unremedied for 30 days following receipt of written notice of such failure.
Transfer Amount	For a Remittance Date, the excess of (a) the aggregate Interest Payment Amount for the related Payment Date over (b) the LIBOR Interest Component for such Payment Date.
	The "LIBOR Interest Component" for a Payment Date is an amount equal to the product of (i) One-Month LIBOR for such Payment Date, (ii) the aggregate Class Principal Balance of the Notes immediately preceding such Payment Date and (iii) a fraction, the numerator of which is the actual number of days in the related Notes Accrual Period and the denominator of which is 360.
Trust Estate Yield	For any Payment Date, the cash flow yield on the assets contributed by Fannie Mae and constituting part of the trust estate of the Issuer (including the IO Q-REMIC Interest, but excluding the Subordinate Q-REMIC Interest and Eligible Investments held in the Cash Collateral Account) in respect of such Payment Date.
Return Amount	For any Remittance Date, the aggregate Tranche Write-down Amounts, if any, allocated to reduce the Class Principal Balance of each applicable outstanding Class of Notes on the related Payment Date (without regard to any exchanges of Exchangeable Notes for any RCR Notes).
Return Reimbursement Amount	For any Remittance Date, an amount equal to the aggregate Tranche Write-up Amounts, if any, allocated to increase the Class Principal Balance of each applicable outstanding Class of Notes on the related Payment Date (without regard to any exchanges of Exchangeable Notes for any RCR Notes).
Capital Contribution Agreement	Simultaneously with the issuance of the Notes, Fannie Mae, the Issuer and the Indenture Trustee will enter into a Capital Contribution Agreement under which Fannie Mae will pay any Capital Contribution Amounts to the Issuer by deposit into the Note Distribution Account on each Remittance Date.

	cticut Avenue Securities, Series 2019-R05 DENTIAL PRELIMINARY TERM SHEET
	The Capital Contribution Agreement is subject to termination upon the occurrence of a CAA Early Termination Date under the Collateral Administration Agreement.
Capital Contribution	For a Remittance Date, the sum of
Amount	 an amount equal to the excess, if any, of (a) the LIBOR Interest Component for the related Payment Date, over (b) investment earnings on Eligible Investments in the Cash Collateral Account during related Investment Accrual Period (such amount, the "LIBOR Interest Component Contribution"); plus
	• an amount equal to the excess, if any, of (a) the principal amount (book value) of Eligible Investments liquidated in respect of such Remittance Date over (b) the liquidation proceeds of such Eligible Investments (such amount, the "Investment Liquidation Contribution").
Cut-off Date	For this term sheet and for the offering memorandum, May 31, 2019
Closing Date	On or about August 7, 2019
Notes Accrual Period	With respect to each Payment Date, the period beginning on and including the prior Payment Date (or, in the case of the first Payment Date, the Closing Date) and ending on and including the day preceding such Payment Date. Interest will be calculated based on the actual number of days in a Notes Accrual Period and a 360-day year.
Investment Accrual Period	With respect to a Payment Date, the calendar month immediately preceding the month of such Payment Date.
Note Rate	The Note Rate on each Class of Notes for any Notes Accrual Period will be equal to the floating or fixed per annum rate (or, in the case of certain RCR Notes, the interest entitlement described in Schedule I hereto) specified for such class as set forth in the final offering memorandum.
Legal Status	The Notes will be secured obligations of the Issuer. The RCR Notes represent interests in the Class 1M-2A Notes, Class 1M- 2B Notes, Class 1M-2C Notes and/or Class 1B-1 Notes. The United States does not guarantee the Notes or any interest or return of discount on the Notes. The Notes are not debts or obligations of Fannie Mae, the United States or any agency or instrumentality of the United States.

🛞 Fannie Mae	Connecticut Avenue Securities, Series 2019-R05 CONFIDENTIAL PRELIMINARY TERM SHEET
Notes	The Class 1M-1 Notes, Class 1M-2 Notes (together with the Class 1M-2A Notes, Class 1M-2B Notes, Class 1M-2C Notes and the additional RCR Notes set forth on Schedule I hereto) and Class 1B-1 Notes.
	The Class 1M-2A, Class 1M-2B, Class 1M-2C and Class 1B-1 Notes are the "Exchangeable Notes." The Notes will receive principal payments, if entitled to receive principal, and will be allocated reductions and increases in Class Principal Balance or Class Notional Amount, as applicable, in accordance with such allocations to the related Reference Tranches.
RCR Notes	The Related Combinable and Recombinable Notes, or "RCR Notes" are set forth on Schedule I hereto. Holders of (x) Class 1M-2 Notes may exchange all or part of those Notes for proportionate interests in the related Exchangeable Notes, and vice versa, and (y) Holders of Class 1B-1 Notes may exchange all or part of those Notes for proportionate interests in the related RCR Notes, and vice versa, at any time on or after the earlier of (i) the tenth business day following the Closing Date or (ii) the first business day following the first Payment Date; <i>provided</i> , that no such exchange will occur on any Payment Date or Record Date. Additionally, Holders of Class 1M-2A, Class 1M-2B and Class 1M-2C Notes may further exchange all or part of those Exchangeable Notes for proportionate interests in the related RCR Notes, and vice versa. Certain Classes of related RCR Notes may further be exchanged for other Classes of RCR Notes as set forth on Schedule I hereto, and vice versa. Exchanges may occur repeatedly. Schedule I attached hereto sets forth the available combinations (the "Combinations") and characteristics of the RCR Notes. For the avoidance of doubt, an investor that would otherwise become a Holder of Class 1M- 2 or Class 1B-1 Notes on the Closing Date may specify, no later than 2:00 P.M. (New York City time) on the third business day prior to the Closing Date, any permissible combination of proportionate interests in related RCR Notes or Exchangeable Notes for receipt by such investor on the Closing Date, in which case any exchange procedures and fees otherwise applicable will be waived. RCR Notes that are allocable to the related Exchangeable Notes, calculated at the applicable by the Issuer on the related Exchangeable Notes will be allocated to and payable to the related RCR Notes entitled to principal. In addition, Tranche Write-down Amounts that are allocable to Exchangeable Notes will be allocated to reduce the Class Principal Balanco ar Class Nutrinoal Amount. a amplicable of
	Principal Balance or Class Notional Amount, as applicable, of

🛞 Fannie Mae	Connecticut Avenue Securities, Series 2019-R05 CONFIDENTIAL PRELIMINARY TERM SHEET
	the related RCR Notes (to the extent such RCR Notes have a Class Principal Balance or Class Notional Amount, as applicable, greater than zero). Further, Tranche Write-up Amounts that are allocable to Exchangeable Notes will be allocated to increase the Class Principal Balance or Class Notional Amount, as applicable, of the related RCR Notes.
	Certain of the RCR Notes set forth on Schedule I hereto are interest only RCR Notes (the " <u>Interest Only RCR Notes</u> "). The Interest Only RCR Notes are not entitled to receive payments of principal. Each Class of Interest Only RCR Notes has a "Class Notional Amount" as of any Payment Date equal to a specified percentage of the outstanding Class Principal Balance of the related Class of Exchangeable Notes or RCR Notes, as the case may be.
Reference Tranches	The "References Tranches" are:
	Class 1A-H Reference Tranche; Class 1M-1 Reference Tranche; Class 1M-1H Reference Tranche; Class 1M-2A Reference Tranche; Class 1M-AH Reference Tranche; Class 1M-2B Reference Tranche; Class 1M-BH Reference Tranche; Class 1M-2C Reference Tranche; Class 1M-CH Reference Tranche; Class 1B-1 Reference Tranche; Class 1B-1 Reference Tranche; and Class 1B-2H Reference Tranche.
	The Reference Tranches are described solely for the purpose of calculating principal payments required to be made on the Notes by the Issuer, any reductions or increases of principal on the Notes as a result of Credit Events on the Reference Obligations and any reductions in the interest or principal entitlements of the Notes as a result of Modification Events on the Reference Obligations. Only the Class 1M-1 Reference Tranche, Class 1M-2A Reference Tranche, Class 1M-2B Reference Tranche, Class 1M-2C Reference Tranche and Class 1B-1 Reference Tranche will have corresponding Classes of Notes on the Closing Date

Closing Date.

Senior Reference Tranche	The Class 1A-H Reference Tranche (the "Senior Reference Tranche").
Mezzanine Reference Tranches	The "Mezzanine References Tranches" are:
	Class 1M-1 Reference Tranche;
	Class 1M-1H Reference Tranche;
	Class 1M-2A Reference Tranche;
	Class 1M-AH Reference Tranche;
	Class 1M-2B Reference Tranche;
	Class 1M-BH Reference Tranche;
	Class 1M-2C Reference Tranche; and
	Class 1M-CH Reference Tranche.
Subordinate Reference Tranches	The Mezzanine Reference Tranches, the Class 1B-1 Reference Tranche, Class 1B-1H Reference Tranche and the Class 1B-2H Reference Tranche (collectively, the "Subordinate Reference Tranches").

	nnecticut Avenue Securities, Series 2019-R05 IFIDENTIAL PRELIMINARY TERM SHEET
Class Notional Amount of Reference Tranches	As of any Payment Date and with respect to each Reference Tranche, a notional amount equal to the initial Class Notional Amount of such Reference Tranche,
	 minus the aggregate amount of Senior Reduction Amounts, Subordinate Reduction Amounts and Supplemental Subordinate Reduction Amounts allocated to such Reference Tranche on such Payment Date and all prior Payment Dates,
	• minus the aggregate amount of Tranche Write-down Amounts allocated to reduce the Class Notional Amount of such Reference Tranche on such Payment Date and on all prior Payment Dates,
	• plus the aggregate amount of Tranche Write-up Amounts allocated to increase the Class Notional Amount of such Reference Tranche on such Payment Date and on all prior Payment Dates and
	• plus, in the case of the Class 1-AH Reference Tranche, the aggregate amount of Supplemental Senior Increase Amounts allocated to increase the Class Notional Amount thereof on such Payment Date and on all prior Payment Dates.
	For the avoidance of doubt, no Tranche Write-up Amount or Tranche Write-down Amount will be applied twice on the same Payment Date.
Settlement	The Notes will settle with no accrued interest.
Form of Offering	Exempt from registration with the SEC under the Securities Act. The Notes are being offered only to "Qualified Institutional Buyers" (as defined in Rule 144A under the Securities Act) or to non-U.S. persons outside the United States pursuant to Regulation S under the Securities Act.
Ratings/Rating Agencies	The Issuer has engaged S&P Global Ratings, a Standard & Poor's Financial Services LLC Business ("S&P") and Kroll Bond Rating Agency, Inc. ("KBRA") to rate the Class 1M-1 Notes, Class 1M-2A Notes, Class 1M-2B Notes, Class 1M-2C Notes, Class 1M-2 Notes and certain additional Classes of RCR Notes set forth on Schedule I hereto (collectively, the "Rated Notes") on the Closing Date. No rating agency has been engaged to rate the Class 1B-1 Notes on the Closing Date.

	ecticut Avenue Securities, Series 2019-R05 DENTIAL PRELIMINARY TERM SHEET
Reporting Period	The second calendar month preceding the month of each Payment Date. The delinquency status of each Reference Obligation will be determined as of the close of business on the last day of the related Reporting Period.
Maturity Date	On the Payment Date in July 2039, the Issuer will be obligated to retire the Notes by paying an amount equal to their full remaining Class Principal Balances, plus accrued and unpaid interest. However, the Notes may be paid in full prior to the Maturity Date on (a) the Early Redemption Date or (b) the Payment Date on which the aggregate Class Principal Balance of all outstanding Notes is otherwise reduced to zero. If on the Maturity Date a Class of RCR Notes is outstanding, all amounts payable on the Exchangeable Notes that were exchanged for such RCR Notes will be allocated to and payable on the applicable RCR Notes entitled to receive those amounts.
Early Redemption Option	Fannie Mae, as holder of the certificate evidencing beneficial ownership of the Issuer, may direct the Issuer to redeem the Notes on any Payment Date on or after the earlier to occur of (i) the Payment Date on which the aggregate unpaid principal balance of the Reference Obligations is less than or equal to 10% of the Cut-off Date Balance and (ii) the Payment Date occurring in July 2026, by paying an amount equal to the outstanding Class Principal Balance of the Notes, plus accrued and unpaid interest and related unpaid fees, expenses and indemnities of the Indenture Trustee, Exchange Administrator, Custodian, Investment Agent and Delaware Trustee. If on the Early Redemption Date a Class of RCR Notes is outstanding, all principal amounts that are payable by the Issuer on the Exchangeable Notes that were exchanged for such RCR Notes will be allocated to and payable on the applicable RCR Notes entitled to receive principal.
Early Redemption Date	The earlier to occur of (i) the Payment Date, if any, on which the Notes are redeemed by the Issuer pursuant to the Early Redemption Option and (ii) the CAA Early Termination Date (if such date is a result of the occurrence of a CAA Trigger Event).
Termination Date	The Notes will no longer be outstanding upon the date which is the earliest of:
	(1) the Maturity Date;
	(2) the Early Redemption Date; and



(3) the Payment Date on which the aggregate initial Class Principal Balance (without giving effect to any allocations of Tranche Write-down Amounts or Tranche Write-up Amounts related to the Notes on such Payment Date and all prior Payment Dates) and accrued and unpaid interest due on the Notes plus related unpaid fees, expenses and indemnities of the Indenture Trustee, Exchange Administrator, Custodian, Investment Agent and Delaware Trustee have otherwise been paid in full.

Expected Credit Enhancement

Fannie Mae

Notes/Tranches	Tranche Size	Approximate Initial Credit Support
Class 1A-H	95.35%	4.65% ⁽¹⁾
Class 1M-1 and Class 1M-1H	1.00%	3.65%
Class 1M-2 ⁽²⁾ and Class 1M-2H ⁽³⁾	2.40%	1.25%
Class 1B-1 and Class 1B-1H	1.00%	0.25%
Class 1B-2H	0.25%	0.00%

(1) Required credit support for the Class 1A-H Reference Tranche will be 5.00%.

(2) Approximate initial credit support will be 2.85% for the Class 1M-2A Notes, 2.05% for the Class 1M-2B Notes and 1.25% for the Class 1M-2C Notes.

(3) Shown for illustrative purposes only. Represents the sum of the Class 1M-AH, Class 1M-BH and Class 1M-CH Reference Tranches.

The Subordinate Reference Tranches are subordinate to, and provide credit enhancement for, the Senior Reference Tranche and for each Class of more senior Subordinate Reference Tranches.

Fannie Mae Retention of
Minimum 5% of
Underlying Credit RiskFannie Mae will retain at least 5% of the underlying credit risk
corresponding to a vertical slice of each of the Reference Tranches.
Moreover, Fannie Mae will retain 100% of the underlying credit
risk corresponding to the Class 1B-2H Reference Tranche.

Notes Acquired byFannie Mae may from time to time acquire any of the Notes at any
price in the open market or otherwise.

STRUCTURAL FEATURES

Scheduled Principal With respect to each Payment Date, the sum of all monthly scheduled payments of principal on the Reference Obligations that were collected by the related servicer during the related Reporting Period as reported to Fannie Mae as Master Servicer. Once a Reference Obligation is removed from the related MBS, all subsequent principal collections will be treated as Unscheduled Principal.

Unscheduled Principal With respect to each Payment Date:

- (a) all partial principal prepayments on the Reference Obligations collected during the related Reporting Period, *plus*
- (b) the aggregate unpaid principal balance of all Reference Obligations that became subject to Reference Pool Removals during the related Reporting Period (excluding (i) Credit Event Reference Obligations and (ii) the portions of any prepayments in full that consist of scheduled principal collections), *plus*
- (c) decreases in the unpaid principal balance of all Reference Obligations as the result of loan modification or data corrections, *plus*
- (d) all scheduled principal collections, if any, for any Reference Obligations that have been removed from the related MBS, *plus*
- (e) the excess, if any, of the aggregate unpaid principal balance of the Reference Obligations refinanced under the High LTV Refinance Option and removed from the Reference Pool during the related Reporting Period, over the aggregate original unpaid principal balance of the resulting High LTV Refinance Reference Obligations, *minus*
- (f) increases in the unpaid principal balances of all Reference Obligations as the result of loan modifications, reinstatements due to error, or data corrections.

In the event that (f) above exceeds the sum of (a) through (e), the Unscheduled Principal for such Payment Date will be zero, and the Class 1A-H Notional Amount will be increased by the amount of such excess. In April 2016, at the direction of its regulator and conservator FHFA, Fannie Mae announced a program that permits principal forgiveness as a loss mitigation alternative for a limited number of loans that were 90 days or more delinquent and had an unpaid principal balance in excess of the value of the related

🛞 Fannie Mae		Avenue Securities, Series 2019-R05 TAL PRELIMINARY TERM SHEET
	are elig indicat similar future was fo decrea	aged property as of March 2016. No Reference Obligations gible for inclusion in this program. While there is no ion that this program will be extended or replicated, if any program of principal reduction were to be employed in the that affected the Reference Obligations, any principal that rgiven with respect to a Reference Obligation would se the unpaid principal balance of such Reference tion pursuant to clause (c) above.
Recovery Principal	With r	espect to each Payment Date, the sum of:
	(a)	the excess, if any of the related Credit Event Amount for such Payment Date over the related Tranche Write-down Amount for such Payment Date; <i>plus</i>
	(b)	the related Tranche Write-up Amount for such Payment Date.
Senior Reduction Amount		espect to each Payment Date, if either of the Minimum Enhancement Test or the Delinquency Test is not satisfied, n of:
	(a) (b) (c)	the Senior Percentage of the Scheduled Principal for such Payment Date; 100% of the Unscheduled Principal for such Payment Date; and 100% of the Recovery Principal for such Payment Date.
		espect to each Payment Date, if the Minimum Credit cement Test and the Delinquency Test are satisfied, the sum
	(a) (b) (c)	the Senior Percentage of the Scheduled Principal for such Payment Date; the Senior Percentage of the Unscheduled Principal for such Payment Date; and 100% of the Recovery Principal for such Payment Date.
	equiva Notion prior to aggreg	Senior Percentage" for a Payment Date is the percentage lent to a fraction, the numerator of which is the Class al Amount of the Senior Reference Tranche immediately to such Payment Date and the denominator of which is the state unpaid principal balance of the Reference Obligations at d of the previous Reporting Period.
		ed above, the Minimum Credit Enhancement Test will not sfied at issuance and may not be satisfied for an indefinite

	necticut Avenue Securities, Series 2019-R05 FIDENTIAL PRELIMINARY TERM SHEET	
	period thereafter.	
Subordinate Reduction Amount	With respect to each Payment Date, the sum of the Scheduled Principal, Unscheduled Principal and Recovery Principal for such Payment Date, less the Senior Reduction Amount.	
Allocation of Senior Reduction Amount	On each Payment Date prior to the Termination Date, the Senior Reduction Amount will be allocated to the Senior Reference Tranche until its Class Notional Amount is reduced to zero, and then to the Subordinate Reference Tranches, in order of seniority, per " <i>Allocation of Subordinate Reduction Amount</i> ."	
	Because the Class 1M-1, Class 1M-2A, Class 1M-2B, Class 1M-2C and Class 1B-1 Notes correspond to the Class 1M-1, Class 1M-2A, Class 1M-2B, Class 1M-2C and Class 1B-1 Reference Tranches, respectively, any portion of the Senior Reduction Amount that is allocated to the Class 1M-1, Class 1M-2A, Class 1M-2B, Class 1M-2C or Class 1B-1 Reference Tranche will result in a corresponding reduction in the Class Principal Balance of the Class 1M-1, Class 1M-2A, Class 1M-2B, Class 1M-2C or Class 1B-1 Notes, as applicable. Such reductions in the Class Principal Balance of the Class 1M-2A, Class 1M-2B, Class 1M-2C or Class 1B-1 Notes will result in a corresponding reduction in the Class Principal Balance or Class Notional Amount, as applicable, of the related RCR Notes (to the extent such RCR Notes have a Class Principal Balance or Class Notional Amount, as applicable, greater than zero).	
Allocation of Subordinate Reduction Amount	e On each Payment Date prior to the Termination Date, the Subordinate Reduction Amount will be allocated to the Subordinate Reference Tranches:	
	(i) <i>first</i> , concurrently, on a pro rata basis based on their Class Notional Amounts, to the Class 1M-1 and Class 1M-1H Reference Tranches until their Class Notional Amounts have been reduced to zero;	
	 (ii) second, concurrently, on a pro rata basis based on their Class Notional Amounts, to the Class 1M-2A and Class 1M-AH Reference Tranches until their Class Notional Amounts have been reduced to zero; 	
	 (iii) <i>third</i>, concurrently, on a pro rata basis based on their Class Notional Amounts, to the Class 1M-2B and Class 1M-BH Reference Tranches until their Class Notional Amounts have been reduced to zero; 	
	 (iv) <i>fourth</i>, concurrently, on a pro rata basis based on their Class Notional Amounts, to the Class 1M-2C and Class 1M-CH Reference Tranches until their Class Notional 	

) Fannie Mae^{*}

Connecticut Avenue Securities, Series 2019-R05 CONFIDENTIAL PRELIMINARY TERM SHEET

Amounts have been reduced to zero;

- (v) *fifth*, concurrently, on a pro rata basis based on their Class Notional Amounts, to the Class 1B-1 and Class 1B-1H Reference Tranches until their Class Notional Amounts have been reduced to zero; and
- (vi) *sixth*, to the Class 1B-2H Reference Tranche until its Class Notional Amount has been reduced to zero.

Any Subordinate Reduction Amount remaining after the allocation in the immediately preceding sentence will be allocated to reduce the Class Notional Amount of the Class 1A-H Reference Tranche.

Because the Class 1M-1, Class 1M-2A, Class 1M-2B, Class 1M-2C and Class 1B-1 Notes correspond to the Class 1M-1, Class 1M-2A, Class 1M-2B, Class 1M-2C and Class 1B-1 Reference Tranches, respectively, any portion of the Subordinate Reduction Amount that is allocated to the Class 1M-1, Class 1M-2A, Class 1M-2B, Class 1M-2C or Class 1B-1 Reference Tranche will result in a corresponding reduction in the Class Principal Balance of the Class 1M-1, Class 1M-2A, Class 1M-2B, Class 1M-2A, Class 1B-1 Notes, as applicable. The Class 1B-2H Reference Tranche will not have corresponding Notes.

If any RCR Notes are held by Holders, any Subordinate Reduction Amount that is allocable in the *second, third, fourth* or *fifth* priority above on any Payment Date to the related Exchangeable Notes will be allocated to reduce the Class Principal Balance or Class Notional Amount, as applicable, of the related RCR Notes (to the extent such RCR Notes have a Class Principal Balance or Class Notional Amount, as applicable, greater than zero).

Loss Allocation Framework

General

Upon the occurrence of Modification Events affecting the Reference Obligations and to the extent that losses are realized with respect thereto, the interest entitlements of the Notes will be subject to reduction and the Class Principal Balances thereof will be subject to write-downs as further described under "*Allocation* of Modification Loss Amounts" below. Any such reductions or write-downs will be applied first to the most subordinate Class of Notes with an outstanding Class Principal Balance (once the Class Notional Amount of the Class 1B-2H Reference Tranche has been reduced to zero).

Upon the occurrence of Credit Events affecting the Reference Obligations and to the extent that losses are realized with respect thereto, the Class Principal Balances of the Notes will be subject

🛞 Fannie Mae	Connecticut Avenue Securities, Series 2019-R05 CONFIDENTIAL PRELIMINARY TERM SHEET
	to write-downs as further described under " <i>Allocation of Tranche Write-down Amounts</i> " below. Any such reductions or write- downs will be allocated first to the most subordinate Class of Notes with an outstanding Class Principal Balance (once the Class Notional Amount of the Class 1B-2H Reference Tranche has been reduced to zero).
Modifications	Reference Obligations that undergo a temporary or permanent modification will not be removed from the Reference Pool unless they otherwise meet the criteria for Reference Pool Removal.
	In the event that a program of principal forgiveness were implemented that impacted the Reference Obligations, any reduction in the principal balance of a Reference Obligation as the result of principal forgiveness would be treated as Unscheduled Principal. However, if the Reference Obligation subsequently became a Credit Event Reference Obligation, the related negative adjustment would be included in the Credit Event Net Loss for the Reference Obligation.
Modification Event	With respect to any Reference Obligation, a forbearance or certain mortgage rate modifications relating to such Reference Obligation. It is noted that in the absence of a forbearance or certain mortgage rate modifications, a term extension on a Reference Obligation will not constitute a Modification Event. For the avoidance of doubt, a refinancing of a Reference Obligation under the High LTV Refinance Option and replacement thereof with the resulting refinance mortgage loan (a "High LTV Refinance Reference Obligation") will not constitute a "Modification Event."
Modification Loss Amount	With respect to each Payment Date and any Reference Obligation that has experienced a Modification Event, the <i>excess</i> , if any, of:
	(i) one-twelfth of the Original Accrual Rate <i>multiplied by</i> the unpaid principal balance of such Reference Obligation, <i>over</i>
	 (ii) one-twelfth of the Current Accrual Rate <i>multiplied by</i> the interest bearing unpaid principal balance of such Reference Obligation.
Allocation of Modification Loss Amounts	On each Payment Date on or prior to the Termination Date, the Preliminary Principal Loss Amount, Preliminary Tranche Write- down Amount, Preliminary Tranche Write-up Amount and Preliminary Class Notional Amount will be computed prior to the



Fannie Mae^{*}

Connecticut Avenue Securities, Series 2019-R05 CONFIDENTIAL PRELIMINARY TERM SHEET

Allocation of the Modification Loss Amount.

On each Payment Date on or prior to the Termination Date, the Modification Loss Amount, if any, for such Payment Date will be allocated in the following order of priority:

first, to the Class 1B-2H Reference Tranche, until the amount allocated to the Class 1B-2H Reference Tranche is equal to the Class 1B-2H Reference Tranche Interest Accrual Amount;

second, to the Class 1B-2H Reference Tranche, until the aggregate amount allocated to the Class 1B-2H Reference Tranche is equal to the aggregate of the Preliminary Class Notional Amount of the Class 1B-2H Reference Tranche for such Payment Date;

third, to the Class 1B-1 and Class 1B-1H Reference Tranches, pro rata, based on their Class Notional Amounts immediately prior to such Payment Date, until the amount allocated to the Class 1B-1 Reference Tranche is equal to the Class 1B-1 Notes Interest Accrual Amount;

fourth, to the Class 1B-1 and Class 1B-1H Reference Tranches, pro rata, based on their Preliminary Class Notional Amounts for such Payment Date, until the aggregate amount allocated to the Class 1B-1 and Class 1B-1H Reference Tranches is equal to the aggregate of the Preliminary Class Notional Amounts of the Class 1B-1 and Class 1B-1H Reference Tranches for such Payment Date;

fifth, to the Class 1M-2C and Class 1M-CH Reference Tranches, pro rata, based on their Class Notional Amounts immediately prior to such Payment Date, until the amount allocated to the Class 1M-2C Reference Tranche is equal to the Class 1M-2C Notes Interest Accrual Amount;

sixth, to the Class 1M-2B and Class 1M-BH Reference Tranches, pro rata, based on their Class Notional Amounts immediately prior to such Payment Date, until the amount allocated to the Class 1M-2B Reference Tranche is equal to the Class 1M-2B Notes Interest Accrual Amount;

seventh, to the Class 1M-2A and Class 1M-AH Reference Tranches, pro rata, based on their Class Notional Amounts immediately prior to such Payment Date, until the amount allocated to the Class 1M-2A Reference Tranche is equal to the Class 1M-2A Notes Interest Accrual Amount;

eighth, to the Class 1M-2C and Class 1M-CH Reference Tranches, pro rata, based on their Preliminary Class Notional Amounts for *This is a Confidential Preliminary Term Sheet. All terms and statements are subject to change.*

Fannie Mae

Connecticut Avenue Securities, Series 2019-R05 CONFIDENTIAL PRELIMINARY TERM SHEET

such Payment Date, until the aggregate amount allocated to the Class 1M-2C and Class 1M-CH Reference Tranches is equal to the aggregate of the Preliminary Class Notional Amounts of the Class 1M-2C and Class 1M-CH Reference Tranches for such Payment Date;

ninth, to the Class 1M-2B and Class 1M-BH Reference Tranches, pro rata, based on their Preliminary Class Notional Amounts for such Payment Date, until the aggregate amount allocated to the Class 1M-2B and Class 1M-BH Reference Tranches is equal to the aggregate of the Preliminary Class Notional Amounts of the Class 1M-2B and Class 1M-BH Reference Tranches for such Payment Date;

tenth, to the Class 1M-2A and Class 1M-AH Reference Tranches, pro rata, based on their Preliminary Class Notional Amounts for such Payment Date, until the aggregate amount allocated to the Class 1M-2A and Class 1M-AH Reference Tranches is equal to the aggregate of the Preliminary Class Notional Amounts of the Class 1M-2A and Class 1M-AH Reference Tranches for such Payment Date;

eleventh, to the Class 1M-1 and Class 1M-1H Reference Tranches, pro rata, based on their Class Notional Amounts immediately prior to such Payment Date, until the amount allocated to the Class 1M-1 Reference Tranche is equal to the Class 1M-1 Notes Interest Accrual Amount; and

twelfth, to the Class 1M-1 and Class 1M-1H Reference Tranches, pro rata, based on their Preliminary Class Notional Amounts for such Payment Date, until the aggregate amount allocated to the Class 1M-1 and Class 1M-1H Reference Tranches is equal to the aggregate of the Preliminary Class Notional Amounts of the Class 1M-1 and Class 1M-1H Reference Tranches for such Payment Date.

Any amounts allocated to the Class 1B-1, Class 1M-2C, Class 1M-2B, Class 1M-2A or Class 1M-1 Reference Tranches in the *third*, *fifth*, *sixth*, *seventh* or *eleventh* priority above will result in a corresponding reduction of the Interest Payment Amount of the Class 1B-1, Class 1M-2C, Class 1M-2B, Class 1M-2A or Class 1M-1 Notes, as applicable (without regard to any exchanges of Exchangeable Notes for RCR Notes for such Payment Date). The Class 1B-2H Reference Tranche is assigned a class coupon solely for purposes of calculations in connection with the allocation of Modification Loss Amounts to the Subordinate Reference Tranches, and any amounts allocated to the Class 1B-2H

	nnecticut Avenue Securities, Series 2019-R05 IFIDENTIAL PRELIMINARY TERM SHEET
	Reference Tranche in the <i>first</i> priority above will not result in a corresponding reduction of the Interest Payment Amount of any Class of Notes.
	Any amounts allocated to the Class 1B-2H, Class 1B-1, Class 1M-2C, Class 1M-2B, Class 1M-2A or Class 1M-1 Reference Tranches in the <i>second</i> , <i>fourth</i> , <i>eighth</i> , <i>ninth</i> , <i>tenth</i> or <i>twelfth</i> priority above will be included in the calculation of the Principal Loss Amount.
	If any RCR Notes are held by Holders, any Modification Loss Amount that is allocable in the <i>third</i> , <i>fifth</i> , <i>sixth</i> or <i>seventh</i> priority above on any Payment Date to the related Exchangeable Notes will be allocated to reduce the Interest Payment Amount of the applicable RCR Notes in accordance with the exchange proportions applicable to the related Combination.
Principal Loss Amount	With respect to any Payment Date, the sum of:
	(a) the aggregate amount of Credit Event Net Losses for all Credit Event Reference Obligations for the related Reporting Period;
	(b) the aggregate amount of court-approved principal reductions ("cramdowns") on the Reference Obligations in the related Reporting Period;
	(c) subsequent losses on any Reference Obligation that became a Credit Event Reference Obligation on a prior Payment Date and with respect to which Net Liquidation Proceeds have already been determined; and
	(d) amounts included in the <i>second</i> , <i>fourth</i> , <i>eighth</i> , <i>ninth</i> , <i>tenth</i> and <i>twelfth</i> priorities under "Allocation of Modification Loss Amount" above.
Principal Recovery	With respect to any Payment Date, the sum of:
Amount	(a) the aggregate amount of Credit Event Net Losses for all Reversed Credit Event Reference Obligations for the related Reporting Period;
	(b) subsequent recoveries on any Reference Obligation that became a Credit Event Reference Obligation on a prior Payment Date and with respect to which Net Liquidation Proceeds have already been determined;
This is a Confidential Pr	(c) the aggregate amount of the Credit Event Net Gains of <i>reliminary Term Sheet. All terms and statements are subject to change.</i>

	onnecticut Avenue Securities, Series 2019-R05 NFIDENTIAL PRELIMINARY TERM SHEET
	all Credit Event Reference Obligations for the related Reporting Period;
	(d) the Rep and Warranty Settlement Amount; and
	(e) the Projected Recovery Amount on the Termination Date.
Credit Event	With respect to any Payment Date on or before the Termination Date and any Reference Obligation, the first to occur of any of the following events during the related Reporting Period, as reported by the servicer to Fannie Mae, if applicable: (i) a short sale is settled, (ii) the related mortgaged property is sold to a third party during the foreclosure process, (iii) an REO disposition occurs, (iv) a mortgage note sale is executed on a loan that is 12 or more months delinquent when offered for sale or (v) the related mortgage note is charged off. With respect to any Credit Event Reference Obligation, there can only be one occurrence of a Credit Event; <i>provided</i> , that one additional separate Credit Event can occur with respect to each instance of such Credit Event Reference Obligation. For the avoidance of doubt, a refinancing of a Reference Obligation under the High LTV Refinance Option and replacement thereof with the resulting High LTV Refinance Reference Obligation will not constitute a "Credit Event."
Credit Event Reference Obligation	With respect to each Payment Date, any Reference Obligation in the Reference Pool for which a Credit Event has occurred and is reported during the related Reporting Period.
Tranche Write-down Amount	With respect to each Payment Date, the excess, if any, of the Principal Loss Amount for such Payment Date over the Principal Recovery Amount for such Payment Date.
	With respect to each Payment Date, the Class Notional Amount of the Senior Reference Tranche will be increased by the excess, if any, of the Tranche Write-down Amount for such Payment Date over the Credit Event Amount for such Payment Date.
Tranche Write-up Amount	With respect to each Payment Date, the excess, if any, of the Principal Recovery Amount for such Payment Date over the Principal Loss Amount for such Payment Date.
Allocation of Tranche Write-down Amounts	On each Payment Date on or prior to the Termination Date, after allocation of the Senior Reduction Amount and Subordinate Reduction Amount, the Tranche Write-down Amount, if any, for such Payment Date will be allocated, <i>first</i> , to reduce any



Overcollateralization Amount for such Payment Date, until such Overcollateralization Amount is reduced to zero and, *second*, to reduce the Class Notional Amount of each Reference Tranche in the following order of priority, in each case until its Class Notional Amount is reduced to zero:

- (i) *first*, to the Class 1B-2H Reference Tranche,
- (ii) *second*, to the Class 1B-1 and Class 1B-1H Reference Tranches, pro rata, based on their Class Notional Amounts,
- (iii) *third*, to the Class 1M-2C and Class 1M-CH Reference Tranches, pro rata, based on their Class Notional Amounts,
- (iv) *fourth*, to the Class 1M-2B and Class 1M-BH Reference Tranches, pro rata, based on their Class Notional Amounts,
- (v) *fifth*, to the Class 1M-2A and Class 1M-AH Reference Tranches, pro rata, based on their Class Notional Amounts,
- (vi) *sixth*, to the Class 1M-1 and Class 1M-1H Reference Tranches, pro rata, based on their Class Notional Amounts, and
- (vii) *seventh*, to the Class 1A-H Reference Tranche.

Because the Class 1M-1, Class 1M-2A, Class 1M-2B, Class 1M-2C and Class 1B-1 Notes correspond to the Class 1M-1, Class 1M-2A, Class 1M-2B, Class 1M-2C and Class 1B-1 Reference Tranches, respectively, any Tranche Write-down Amounts allocated to the Class 1M-1, Class 1M-2A, Class 1M-2B, Class 1M-2C or Class 1B-1 Reference Tranche will result in a corresponding reduction in the Class Principal Balance of the Class 1M-1, Class 1M-2A, Class 1M-2B, Class 1M-2C or Class 1B-1 Notes, as applicable (without regard to any exchanges of Exchangeable Notes for RCR Notes for such Payment Date). If any RCR Notes are held by Holders, any Tranche Write-down Amount that is allocable to the related Exchangeable Notes will be allocated to reduce the Class Principal Balance or Class Notional Amount, as applicable, of the related RCR Notes (to the extent such RCR Notes have a Class Principal Balance or Class Notional Amount, as applicable, greater than zero). The Class 1B-2H Reference Tranche will not have corresponding Notes.

Allocation of Tranche
Write-up AmountsOn each Payment Date on or prior to the Termination Date, after
allocation of the Senior Reduction Amount and Subordinate
Reduction Amount and Tranche Write-down Amounts, the
Tranche Write-up Amount, if any, for such Payment Date will be



Fannie Mae

Connecticut Avenue Securities, Series 2019-R05 CONFIDENTIAL PRELIMINARY TERM SHEET

allocated to increase the Class Notional Amount of each Reference Tranche in the following order of priority until the cumulative Tranche Write-up Amount so allocated is equal to the cumulative Tranche Write-down Amount previously allocated to such Reference Tranche on or prior to such Payment Date:

- (i) *first*, to the Class 1A-H Reference Tranche,
- (ii) *second*, to the Class 1M-1 and Class 1M-1H Reference Tranches, pro rata, based on their Class Notional Amounts,
- (iii) *third*, to the Class 1M-2A and Class 1M-AH Reference Tranches, pro rata, based on their Class Notional Amounts,
- (iv) *fourth*, to the Class 1M-2B and Class 1M-BH Reference Tranches, pro rata, based on their Class Notional Amounts,
- (v) *fifth*, to the Class 1M-2C and Class 1M-CH Reference Tranches, pro rata, based on their Class Notional Amounts,
- (vi) *sixth*, to the Class 1B-1 and Class 1B-1H Reference Tranches, pro rata, based on their Class Notional Amounts, and
- (vii) *seventh*, to the Class 1B-2H Reference Tranche.

Because the Class 1M-1, Class 1M-2A, Class 1M-2B, Class 1M-2C and Class 1B-1 Notes correspond to the Class 1M-1, Class 1M-2A, Class 1M-2B, Class 1M-2C and Class 1B-1 Reference Tranches, respectively, any Tranche Write-up Amounts allocated to the Class 1M-1, Class 1M-2A, Class 1M-2B, Class 1M-2C or Class 1B-1 Reference Tranche will result in a corresponding increase in the Class Principal Balance of the Class 1M-1, Class 1M-2A, Class 1M-2A, Class 1M-2A, Class 1M-2B, Class 1M-2C or Class 1B-1 Notes, as applicable (without regard to any exchanges of Exchangeable Notes for RCR Notes for such Payment Date). If any RCR Notes are held by Holders, any Tranche Write-up Amount that is allocable to the related Exchangeable Notes will be allocated to increase the Class Principal Balance or Class Notional Amount, as applicable, of the related RCR Notes. The Class 1B-2H Reference Tranche will not have corresponding Notes.

To the extent that the Tranche Write-up Amount on any Payment Date exceeds the Tranche Write-up Amount allocated on such Payment Date, the excess (the "Write-up Excess") will be available as overcollateralization to offset any Tranche Write-down Amounts on future Payment Dates prior to the allocation of such Tranche Write-down Amounts to reduce the Class Notional Amounts of the related Reference Tranches. On each Payment

	nnecticut Avenue Securities, Series 2019-R05 FIDENTIAL PRELIMINARY TERM SHEET
	Date, the "Overcollateralization Amount" equals (a) the aggregate amount of Write-up Excesses for such Payment Date and all prior Payment Dates, minus (b) the aggregate amount of Write-Up Excesses used to offset Tranche Write-down Amounts on all prior Payment Dates.
Supplemental Subordinate Reduction Amount	For each Payment Date, the unpaid principal balance of the Reference Obligations at the end of the related Reporting Period multiplied by the excess, if any, of (i) the Offered Reference Tranche Percentage for such Payment Date over (ii) 5.25%.
	The Supplemental Subordinate Reduction Amount, if any, will be applied on each Payment Date to reduce the Class Notional Amounts of the Reference Tranches as specified under " <i>Allocation</i> of Supplemental Subordinate Reduction Amount and Supplemental Senior Increase Amount." In addition, an amount, referred to as the "Supplemental Senior Increase Amount" and which is equal to the Supplemental Subordinate Reduction Amount for any Payment Date, will be allocated to increase the Class Notional Amount of the Class 1A-H Reference Tranche as described under " <i>Allocation</i> of Supplemental Subordinate Reduction Amount and Supplemental Senior Increase Amount."
	The "Offered Reference Tranche Percentage" for each Payment Date is a fraction, expressed as a percentage, equal to the aggregate Class Notional Amount of the Class 1M-1, Class 1M-1H, Class 1M-2A, Class 1M-AH, Class 1M-2B, Class 1M-BH, Class 1M-2C, Class 1M-CH, Class 1B-1 and Class 1B-1H Reference Tranches (after allocation of the Senior Reduction Amount, the Subordinate Reduction Amount and any Tranche Write-down Amounts and Tranche Write-up Amounts for such Payment Date) divided by the unpaid principal balance of the Reference Obligations at the end of the related Reporting Period.
Allocation of Supplemental Subordinate Reduction Amount and Supplemental Senior Increase Amount	On each Payment Date on or prior to the Termination Date, after allocation of the Senior Reduction Amount, the Subordinate Reduction Amount and any Tranche Write-down Amounts and Tranche Write-up Amounts, the Supplemental Subordinate Reduction Amount, if any, for such Payment Date will be allocated to reduce the Class Notional Amount of each of the following Reference Tranches in the following order of priority, in each case until its Class Notional Amount is reduced to zero:
	(i) <i>first</i> , to the Class 1M-1 and Class 1M-1H Reference Tranches, pro rata, based on their Class Notional Amounts,

🕄 Fannie Mae

Connecticut Avenue Securities, Series 2019-R05 CONFIDENTIAL PRELIMINARY TERM SHEET

- (ii) *second*, to the Class 1M-2A and Class 1M-AH Reference Tranches, pro rata, based on their Class Notional Amounts,
- (iii) *third*, to the Class 1M-2B and Class 1M-BH Reference Tranches, pro rata, based on their Class Notional Amounts,
- (iv) *fourth*, to the Class 1M-2C and Class 1M-CH Reference Tranches, pro rata, based on their Class Notional Amounts, and
- (v) *fifth*, to the Class 1B-1 and Class 1B-1H Reference Tranches, pro rata, based on their Class Notional Amounts.

Because the Class 1M-1, Class 1M-2A, Class 1M-2B, Class 1M-2C and Class 1B-1 Notes correspond to the Class 1M-1, Class 1M-2A, Class 1M-2B, Class 1M-2C and Class 1B-1 Reference Tranches, respectively, any portion of the Supplemental Subordinate Reduction Amount that is allocated to the Class 1M-1, Class 1M-2A, Class 1M-2B, Class 1M-2C or Class 1B-1 Reference Tranche will result in a corresponding reduction in the Class Principal Balance of the Class 1M-1, Class 1M-2A, Class 1M-2B, Class 1M-2C or Class 1B-1 Notes, as applicable.

If any RCR Notes are held by Holders, any Supplemental Subordinate Reduction Amount that is allocable on any Payment Date to any Class of Exchangeable Notes will be allocated to reduce the Class Principal Balance or Class Notional Amount, as applicable, of the related Class or Classes of RCR Notes (to the extent such RCR Notes have a Class Principal Balance or Class Notional Amount, as applicable, greater than zero).

Simultaneously, on each Payment Date on or prior to the Termination Date, after allocation of the Senior Reduction Amount, the Subordinate Reduction Amount and any Tranche Write-down Amounts and Tranche Write-up Amounts, the Supplemental Senior Increase Amount, if any, for such Payment Date will be allocated to increase the Class Notional Amount of the Class 1A-H Reference Tranche.

Credit Event Reversals and Reference Pool Removals

Reversed Credit Event Reference Obligation With respect to any Payment Date, a Reference Obligation that was formerly in the Reference Pool and that became a Credit Event Reference Obligation in a prior Reporting Period and (i) that is repurchased by the lender or with respect to which the lender enters into a full indemnification of Fannie Mae or pays a fee in lieu of repurchase for any identified Eligibility Defect, (ii) with respect to which the party responsible for the representations and

🛞 Fannie Mae	Connecticut Avenue Securities, Series 2019-R05 CONFIDENTIAL PRELIMINARY TERM SHEET	
	warranties and/or servicing obligations or liabilities with respect to the Reference Obligation (A) has declared bankruptcy or has been put into receivership or (B) has otherwise been relieved of such obligations or liabilities by operation of law or by agreement, and an Eligibility Defect is identified that could otherwise have resulted in a repurchase or (iii) with respect to which a violation of certain specified Eligibility Criteria is discovered as a result of a data correction.	L
Reference Pool Removals	A Reference Obligation will be removed (a "Reference Pool Removal") from the Reference Pool upon the occurrence of any of the following:	f
	(1) the Reference Obligation becomes a Credit Event	
	Reference Obligation;	
	 the Reference Obligation is paid in full (except as provide below with regard to a refinancing under the High LTV Refinance Option); 	d
	 the Reference Obligation is seized pursuant to an eminent domain proceeding with respect to the underlying mortgage loan; 	
	 (4) the lender repurchases the Reference Obligation, enters into a full indemnification agreement or pays a fee in lieu of repurchase for the Reference Obligation; 	
	(5) Fannie Mae elects to sell (a) a delinquent Reference Obligation that is less than 12 months delinquent at the time it is offered for sale or (b) a Reference Obligation that previously had been seriously delinquent and is current at the time it is offered for sale;	
	(6) the discovery of any of certain specified violations of the Eligibility Criteria for such Reference Obligation as a result of data correction;	
	(7) the party responsible for the representations and warrantie with respect to the Reference Obligation was granted relied by Fannie Mae from liability for potential breaches of specified Eligibility Defects at the time Fannie Mae acquired the Reference Obligation and an Eligibility Defect is identified that could otherwise have resulted in a repurchase but for the aforementioned relief, provided that the Eligibility Defect is identified on or before the 36th month following the date of Fannie Mae's acquisition of the Reference Obligation; or	ef a
	 (8) the party responsible for the representations and warrantie and/or servicing obligations or liabilities with respect to the Reference Obligation (A) has declared bankruptcy or has been put into receivership or (B) has otherwise been relieved of such obligations or liabilities by operation of 	×S



law or by agreement, and an Eligibility Defect is identified that could otherwise have resulted in a repurchase.

A Reference Obligation will be removed from the Reference Pool or will become a Reversed Credit Event Reference Obligation if a loan data change occurs that causes the Reference Obligation to no longer meet one or more of the criteria set forth in clauses (a), (f), (g), (j) and (k) of the definition of Eligibility Criteria.

A Reference Obligation that becomes subject to an Origination Rep and Warranty Settlement subsequent to the Cut-off Date may be removed, at its respective unpaid principal balance as of such date, from the Reference Pool by Fannie Mae at any time in its sole discretion, provided that the aggregate unpaid principal balance of the Reference Obligations so removed during any Reporting Period does not result in a reduction of the Class Notional Amount of any Reference Tranche in excess of 1.00% of the Class Notional Amount thereof immediately prior to such reduction. The removal of any Reference Obligation from the Reference Pool as described above will be treated as a "Reference Pool Removal"; *provided, however*, that the removal of a Reference Obligation from the Reference Pool as a result of a refinancing under our High LTV Refinance Option will not constitute a "Reference Pool Removal."

If a Reference Obligation meeting the High LTV Refinance Hold Criteria (defined below) is paid in full, the Reference Obligation will not be removed from the Reference Pool until the earlier of (i) the date Fannie Mae is able to confirm whether such payment in full was made in connection with the High LTV Refinance Option and (ii) the date that is 180 days following such payment in full (the earlier of (i) and (ii), the "Release Date").

On the Release Date, the following will apply:

- if Fannie Mae confirms that the payment in full was made in connection with the High LTV Refinance Option, the original Reference Obligation will be removed from the Reference Pool and the resulting High LTV Refinance Reference Obligation will be included in the Reference Pool as a replacement of the original Reference Obligation (which removal and replacement will not constitute a Reference Pool Removal);
- if Fannie Mae confirms that the payment in full was not made in connection with the High LTV Refinance Option, the related Reference Obligation will be removed from the



Reference Pool (which removal will constitute a Reference Pool Removal); and

• if neither such confirmation can be made, the related Reference Obligation will be removed from the Reference Pool (which removal will constitute a Reference Pool Removal).

A Reference Obligation meets the "High LTV Refinance Hold Criteria" if it (i) was originated on or after October 1, 2017, (ii) was originated at least 15 months prior to the date it was paid in full, (iii) had no 30-day delinquency in the six-month period immediately preceding the date it was paid in full, and no more than one 30-day delinquency in the 12-month period immediately preceding the date it was paid in full and (iv) is secured by a mortgaged property with a current estimated property value that is reasonably believed by Fannie Mae to result in eligibility under the High LTV Refinance Option.

Rep and Warrant Settlement Allocation

Origination Rep and Warranty Settlement	A settlement relating to claims arising from breaches of loan representations and warranties that Fannie Mae enters into with a seller or servicer in lieu of requiring such seller or servicer to repurchase a specified pool of Mortgage Loans that includes one or more Reference Obligations, whereby Fannie Mae has received the agreed-upon settlement proceeds from such seller or servicer.
Rep and Warranty Settlement Amount	For each Reference Obligation that is part of an Origination Rep and Warranty Settlement (including any Reference Obligation that may previously have been removed from the Reference Pool due to a Credit Event), the portion of the settlement amount determined to be attributable to such Reference Obligation. The determination will be made by Fannie Mae at or about the time of the settlement and will be verified by an independent third party as described below.
	After completion of an Origination Rep and Warranty Settlement that includes any Reference Obligations, Fannie Mae will engage an independent third party to conduct an annual review to validate that the Rep and Warranty Settlement Amount corresponding to each Reference Obligation matches Fannie Mae's records for such settlement.

MORTGAGE LOANS IN REFERENCE POOL

Reference Obligations	The Reference Pool consists of mortgage loans acquired by Fannie Mae between May 1, 2018 and March 31, 2019 and held in various Fannie Mae MBS trusts established between December 1, 2018 and March 31, 2019 that meet the Eligibility Criteria, as defined below. The Reference Pool summary attached to this term sheet provides additional details about the Reference Obligations in the Reference Pool.		
Reference Pool Eligibility Criteria		ortgage loan in the Reference Pool must satisfy the ng criteria (the "Eligibility Criteria"):	
	(a)	is a fully amortizing, fixed rate, first lien Mortgage Loan secured by a one- to four-unit property, town house, individual condominium unit, individual unit in a planned unit development, individual cooperative unit or manufactured home, with an original term of 241 to 360 months;	
	(b)	was acquired by Fannie Mae between May 1, 2018 and March 31, 2019 and held in various Fannie Mae MBS trusts established between December 1, 2018 and March 31, 2019;	
	(c)	is held in Fannie Mae MBS trusts with respect to which a REMIC election has been made;	
	(d)	has not been 30 or more days delinquent from the date of acquisition to the Cut-off Date;	
	(e)	was not originated under Fannie Mae's Refi Plus program (Fannie Mae's Refi Plus program includes but is not limited to the Home Affordable Refinance Program);	
	(f)	has an original combined loan-to-value ratio less than or equal to 97%;	
	(g)	is not subject to any form of risk sharing with the loan seller or servicer (other than limited seller or servicer indemnification or limited future loss protection settlements in certain cases);	
	(h)	was not originated under certain non-standard programs;	
	(i)	is a conventional loan (i.e. is not guaranteed by the Federal Housing Administration or the U.S. Department of Veterans Affairs);	
	(j)	has an original loan-to-value ratio that is (i) greater than 60% and (ii) less than or equal to 80%; and	
	(k)	is not covered by mortgage or pool insurance.	
	Obligat	<i>d</i> , <i>however</i> , that upon the refinancing of a Reference ion under the High LTV Refinance Option, the resulting FV Refinance Reference Obligation will constitute a	



Reference Pool

Selection Process

Connecticut Avenue Securities, Series 2019-R05 CONFIDENTIAL PRELIMINARY TERM SHEET

Reference Obligation and will be included in the Reference Pool in replacement of the original Reference Obligation.

Fannie Mae determined the composition of the Reference Pool utilizing the process described below.

All mortgage loans that Fannie Mae acquired between May 1, 2018 and March 31, 2019 and held in various Fannie Mae MBS trusts established between December 1, 2018 and March 31, 2019 (other than mortgage loans that were, or are anticipated to be included as reference obligations in an alternative Fannie Mae risk sharing transaction) were made available for potential selection for the Reference Pool. From this group of loans, Fannie Mae identified those loans that met the Eligibility Criteria (such loans, the "Available Loans").

The "Initial Cohort Pool" represents all of the Available Loans that met the Eligibility Criteria at the time of their acquisition by Fannie Mae (other than those Eligibility Criteria that are determined as of the Cut-off Date). The table below summarizes the loan count, original unpaid principal balance and key attributes of the mortgage loans included in the Initial Cohort Pool.

Category	Loan Count	Aggregate Original Loan Balance
Initial Cohort Pool	99,620	\$24,408,248,000
less loans that did not satisfy the delinquency criteria set forth in clause (d) of the Eligibility Criteria, less loans that paid in full, less quality control removals	<u>1,535</u>	<u>\$379,575,000</u>
Reference Pool	98,085	\$24,028,673,000

The table below summarizes the loans in the Initial Cohort Pool which were excluded from the Reference Pool due to failure to satisfy the delinquency-related Eligibility Criteria, payoffs and quality control removals.

Worst DQ						Cu	rrent St	tatus ⁽¹⁾		I		Total
Status Since Acquisition	Current	30	60	90	120	150	180	>180	Paid in Full	QC Removal	Repurchase	
Current	93 ⁽²⁾	0	0	0	0	0	0	0	134	0	0	227
30	834	342	0	0	0	0	0	0	0	0	0	1,176
60	50	12	31	0	0	0	0	0	0	0	0	93
90	11	3	1	13	0	0	0	0	0	0	0	28
120	0	0	0	0	10	0	0	0	0	0	0	10
150	0	0	0	0	0	1	0	0	0	0	0	1
180	0	0	0	0	0	0	0	0	0	0	0	0
>180	0	0	0	0	0	0	0	0	0	0	0	0
Total	988	357	32	13	10	1	0	0	134	0	0	1,535

(1) The above table takes into account acquisition eligibility criteria prior to the consideration of delinquency and other Cut-off Date eligibility requirements, which could understate such Cut-off Date eligibility exclusions.

(2) Defects identified, but the loans remain subject to the rebuttal process as of July 1, 2019 and therefore are excluded from eligibility.

Loan Acquisition Practices

Fannie Mae[®]

All of the Reference Obligations were acquired from and serviced by loan sellers and servicers who are approved by Fannie Mae to conduct business with Fannie Mae. Fannie Mae relies on loan sellers to comply with Fannie Mae's standards and make underwriting decisions that result in investment quality loans. To protect Fannie Mae from acquiring loans that do not meet Fannie Mae's prescribed underwriting standards, loan sellers are required to make representations and warranties as to certain facts and circumstances concerning the loan sellers themselves and the mortgage loans they are selling. Representations and warranties required by Fannie Mae are described in the Mortgage Selling and Servicing Contract, the Fannie Mae Single-Family Selling Guide (the "Selling Guide"), the Fannie Mae Single-Family Servicing Guide (the "Servicing Guide") and other lender contracts (collectively, the "Lender Contract"). Subject to representation and warranty relief and sunset policies described in the offering memorandum, violation of any representation and warranty is a breach of the Lender Contract, entitling Fannie Mae to pursue certain remedies, including a loan repurchase request.

Underwriting Standards Fannie Mae's Selling Guide establishes the baseline credit standards for mortgage loans that Fannie Mae acquires from

	necticut Avenue Securities, Series 2019-R05 FIDENTIAL PRELIMINARY TERM SHEET
	Fannie Mae's approved loan sellers. In evaluating a borrower's willingness and ability to repay the mortgage loan, the loan seller must include documentation in the loan file that confirms that information provided by the borrower as part of the loan application is accurate and documents the loan seller's assessment of the borrower's credit history, employment, income, assets and other financial information. In addition, the loan seller must conduct a comprehensive risk assessment of each mortgage loan application prior to approving it. The loan seller is also responsible for the accuracy and completeness of the appraisal and its assessment of the marketability of the property as well as underwriting the appraisal report to determine whether the property presents adequate collateral for the mortgage loan.
Desktop Underwriter	Approximately 93.64% of the Reference Obligations, by unpaid principal balance, were underwritten through Fannie Mae's Desktop Underwriter® ("DU") system. DU is a proprietary automated underwriting system that evaluates mortgage delinquency risk and arrives at an underwriting recommendation by conducting a comprehensive examination of the primary and contributory risk factors in a mortgage application. DU analyzes the information in the loan case file to reach an overall credit risk assessment to determine eligibility for delivery to Fannie Mae. In addition, DU outlines certain steps necessary for the loan seller to complete the processing of the loan file, including the required documentation necessary to verify borrower income, assets, and property value. All loans delivered to Fannie Mae must meet the documentation requirements stated in the Selling Guide or as required by DU as of the date of origination.
Servicing Practices	The servicing of the mortgage loans that are held in Fannie Mae's mortgage portfolio or that back Fannie Mae's MBS is performed by servicers on Fannie Mae's behalf, with Fannie Mae retaining servicing control. Each servicer is required to service the applicable Reference Obligations in accordance with Fannie Mae's servicing guidelines as stated in Fannie Mae's Servicing Guide and related announcements, including applicable contract variances. Fannie Mae's servicing guidelines may be revised from time to time at Fannie Mae's sole discretion.

Fannie Mae's QC Process

Fannie Mae^{*}

General

Fannie Mae conducts several different types of QC reviews on a sample basis with respect to mortgage loans, including post-purchase reviews, early payment default reviews, servicing reviews and post-foreclosure reviews. Fannie Mae reviews a statistically valid random sample of newly acquired performing mortgage loans, and augments this random sample with targeted, discretionary sampling employing a number of technology tools and internal models to more accurately identify loans with characteristics that merit further scrutiny in discretionary reviews.

During the course of its post-purchase QC reviews, Fannie Mae may identify the following:

- significant eligibility violations;
- breaches of selling representations or warranties, including instances of fraud or misrepresentation or that a selling warranty the lender made is untrue;
- breaches of the terms of applicable contract provisions; or
- servicing deficiencies that have had a materially adverse effect on the value of the mortgage loan or the acquired property.

If Fannie Mae identifies any of the foregoing, Fannie Mae may require the immediate repurchase of a mortgage loan. Fannie Mae refers to defects that ultimately give rise to a repurchase obligation as "Eligibility Defects." In certain circumstances, Fannie Mae may provide the loan seller with an alternative to the immediate repurchase of a mortgage loan that does not meet Fannie Mae's requirements.

Under Fannie Mae's lender selling representations and warranties framework, lenders are relieved of certain selling representations and warranties that relate to the underwriting of loans delivered to Fannie Mae, provided that those loans have achieved an acceptable payment history or a successful full-file quality control review by Fannie Mae. Nonetheless, lenders will not be relieved from Fannie Mae's enforcement with respect to certain "life of loan representations and warranties," including, but not limited to, fraud and misrepresentation, validity of title and Fannie Mae Charter violations.



> Any limitations on Fannie Mae's ability to require the repurchase of a mortgage loan is likely to reduce the rate of lender repurchases following certain breaches and thus may increase the exposure of investors to credit losses.

Delinquent Mortgage Loans

	Fannie Mae's current quality control process requires completion of an automated analysis of all defaulted loans that remain subject to loan seller repurchase obligations at the time of default. The objective is to determine the likelihood that a defect exists that will result in a repurchase by the loan seller. This automated analysis triggers referral to a specialist for a detailed review. The analysis takes into account the nature and circumstances of the borrower default, the timing and prior payment history of the borrower, the current status of the loan and/or property and other data elements that, based on Fannie Mae's experience, indicate that the default is correlated with a potential loan seller breach requiring a repurchase.
	Fannie Mae's QC policies and procedures are generally subject to revision over time as a result of changes in the economic environment as well as changes in regulatory policies and requirements, including implementation of the "Single Security Initiative", among other factors. Further, Fannie Mae may at any time modify our servicing requirements and other procedures in light of our evolving business needs and to minimize losses to taxpayers and our shareholders, among other purposes. These changes may be adopted without regard to investors and in some cases may have a negative impact on Noteholders.
Fannie Mae QC Results	Fannie Mae's post-purchase QC process is designed to evaluate the eligibility of the loans Fannie Mae acquires. In connection with Fannie Mae's post-purchase QC reviews for mortgage loans with LTV ratios greater than 60% and less than or equal to 80% that Fannie Mae acquired during the period from May 1, 2018 through March 31, 2019, Fannie Mae reviewed 3,617 mortgage loans out of the eligible

This is a Confidential Preliminary Term Sheet. All terms and statements are subject to change.

1, 2019.

production for the period May 1, 2018 through March 31, 2019, an approximate 3.56% sample, of which 3,420 are in

the Reference Pool. Of the 3,617 mortgage loans, approximately 26.38% (or 954 mortgage loans) remain subject to Fannie Mae's post-purchase QC process as of July





The following summary is preliminary based on the most current information available as of July 1, 2019. The offering memorandum will contain additional information about the results of Fannie Mae's post purchase QC reviews.

Type of Sample	Number of Loans Reviewed*	Loans With Eligibility Defects	Share of Sample with Eligibility Defects
Randomly Selected Discretionary	2,270	26	1.15%
Selections	<u>1,347</u>	<u>10</u>	0.74%
Total	3,617	36	1.00%

*954 loans remain subject to the random or discretionary post-purchase review process as of July 1, 2019, some of which may be determined to have eligibility defects.

None of the loans determined by Fannie Mae to have Eligibility Defects as of July 1, 2019 were included in the Reference Pool.

Due Diligence Review

Fannie Mae

In connection with the issuance from time to time of Connecticut Avenue Securities, Fannie Mae engages third-party diligence providers (each, a "Diligence Provider") to conduct limited reviews of mortgage loans that Fannie Mae acquires in a specified calendar quarter and/or calendar month and includes in fully-guaranteed MBS. Each Diligence Provider selects for review a statistically valid, random sample of mortgage loan files (each, a "Diligence Sample") from a broader population of loans that were acquired in the applicable calendar quarter or calendar month and that received full credit and appraisal reviews (and a portion of which received compliance reviews) as part of Fannie Mae's random QC Process.

In its review of second quarter 2018 acquisitions, the relevant Diligence Provider selected a Diligence Sample of 999 mortgage loan files from a broader population of 5,102 loans (all of which met the Preliminary Eligibility Criteria). The related Diligence Sample did not include any Reference Obligations that were included in the final selection of the Reference Pool. The results of the second quarter 2018 review are described more fully in the related sections set forth under "The Reference Obligations" in the offering memorandum.

In its review of third quarter 2018 acquisitions, the relevant Diligence Provider selected a Diligence Sample of 999 mortgage loan files from a broader population of 5,088 loans (all of which met the Preliminary Eligibility Criteria). The related Diligence Sample did not include any Reference Obligations that were included in the final selection of the Reference Pool. The results of the third quarter 2018 review are described more fully in the related sections set forth under "The Reference Obligations" in the offering memorandum.

In its review of fourth quarter 2018 acquisitions, the relevant Diligence Provider selected a Diligence Sample of 999 mortgage loan files from a broader population of 5,386 loans (all of which met the Preliminary Eligibility Criteria). The related Diligence Sample included 118 Reference Obligations that were included in the final selection of the Reference Pool. The results of the fourth quarter 2018 review are described more fully in the related sections set forth under "The Reference Obligations" in the offering memorandum.

In its review of first quarter 2019 acquisitions, the relevant Diligence Provider selected a Diligence Sample of 999 mortgage loan files from a broader population of 5,491 loans (all of which met the Preliminary Eligibility Criteria). The related Diligence Sample included 275 Reference Obligations that were included in the final selection of the Reference Pool. The results of the first quarter 2019 review are described more fully in the related sections set forth under "The

🛞 Fannie Mae	Connecticut Avenue Securities, Series 2019-R05 CONFIDENTIAL PRELIMINARY TERM SHEET
	Reference Obligations" in the offering memorandum.
	The "Preliminary Eligibility Criteria" are the Eligibility Criteria other than the criteria specified in clauses (b), (d) and (g) of the definition thereof, and provided that for this purpose clause (j) of the definition thereof is deemed to read as follows: "has an original loan-to-value ratio that is (i) greater than 60% and (ii) less than or equal to 97%."
THE NOTES	
Indenture	The Notes will be issued pursuant to an Indenture. The permissible Combinations of RCR Notes that may be issued in exchange for Exchangeable Notes are set forth on Schedule I hereto.
Class Principal Balance	As of any Payment Date and for the Notes (in each case without regard to any exchange of Exchangeable Notes for RCR Notes):
	(a) the maximum dollar amount of principal to which the Holders of each related Class of Notes are then entitled, with such amount being equal to the initial Class Principal Balance of such Class of Notes, <i>minus</i>
	(b) the aggregate amount of principal paid by the Issuer on such Class of Notes on such Payment Date and all prior Payment Dates, <i>minus</i>
	 (c) the aggregate amount of Tranche Write-down Amounts allocated to reduce the Class Principal Balance of such Class of Notes on such Payment Date and on all prior Payment Dates, and <i>plus</i>
	 (d) the aggregate amount of Tranche Write-up Amounts allocated to increase the Class Principal Balance of such Class of Notes on such Payment Date and on all prior Payment Dates.
	The Class Principal Balance of each Class of Notes (other than RCR Notes) will at all times equal the Class Notional Amount of the Reference Tranche that corresponds to such Class of Notes. For the avoidance of doubt, no Tranche Write-up Amount or Tranche Write- down Amount will be applied twice on the same Payment Date. The Class Principal Balance of each outstanding Class of RCR Notes entitled to principal will be equal to the outstanding Class Principal Balance of the Exchangeable Notes that were exchanged for such RCR Notes.
Interest Accrual Amount	With respect to each outstanding Class of Notes (and, solely for purposes of calculating allocations of any Modification Loss Amounts, the Class 1B-2H Reference Tranche) and any Payment Date, an amount equal to the accrued interest at the class coupon on the Class Principal Balance or Class Notional Amount, as applicable,

	Connecticut Avenue Securities, Series 2019-R05 ONFIDENTIAL PRELIMINARY TERM SHEET
	of each Class of Notes immediately prior to such Payment Date (or, in the case of certain RCR Notes, the interest entitlement described in Schedule I hereto).
Interest Payment Amount	With respect to each outstanding Class of Notes and any Payment Date, an amount equal to the Interest Accrual Amount for such Class of Notes, less any Modification Loss Amount for such Payment Date allocated to reduce such amount for such Class of Notes. In each case, interest amounts that are payable by the Issuer on the related Exchangeable Notes will be allocated to and payable on any outstanding RCR Notes.
Payments of Principal	On each Remittance Date, the Investment Agent will liquidate Eligible Investments in the Cash Collateral Account and deposit in the Note Distribution Account an amount necessary to pay principal on the Notes as required under the Indenture. Additionally, on each Remittance Date, Fannie Mae will deposit in the Note Distribution Account any Investment Liquidation Contribution included in the Capital Contribution Amount under the Capital Contribution Agreement for payment of principal on the Notes.
	Except as described below, on each Payment Date, the Indenture Trustee will pay, from amounts in the Note Distribution Account, principal to Holders of each outstanding Class of Notes (without regard to any exchanges of Exchangeable Notes for RCR Notes) in an amount equal to the portion of the Subordinate Reduction Amount and the Supplemental Subordinate Reduction Amount allocated, if any, to the corresponding Reference Tranche on such Payment Date. No payments of principal will be made to the Reference Tranches.
	On the earlier to occur of (x) the Early Redemption Date, if any, and (y) the Maturity Date, the Issuer will pay 100% of the outstanding Class Principal Balance to Holders of each Class of Notes, after allocations of the Tranche Write-down Amount and the Tranche Write-up Amount for such Payment Date (without regard to any exchanges of Exchangeable Notes for RCR Notes).
	In each case, principal amounts that are payable by the Issuer on the related Exchangeable Notes will be allocated to and payable on any outstanding RCR Notes that are entitled to principal.
	In addition, on the Termination Date, the Projected Recovery Amount will be included in the calculation of the Principal Recovery Amount.
Event of Default	An "Event of Default" for the Notes under the Indenture will consist of:



Fannie Mae

Connecticut Avenue Securities, Series 2019-R05 CONFIDENTIAL PRELIMINARY TERM SHEET

- (a) any failure by the Issuer to pay principal or interest on a Note that continues unremedied for 30 days;
- (b) any failure by the Issuer to pay the then-outstanding Class Principal Balance of any Note on its Maturity Date, to the extent payable under the Indenture;
- (c) any failure by the Issuer to perform in any material respect any other obligation under the Indenture if the failure continues unremedied for 60 days after the Indenture Trustee receives notification by the Holders of at least 25% of the outstanding Class Principal Balance of the Notes (with the outstanding Class Principal Balances of the Exchangeable Notes to be determined without regard to any exchanges for RCR Notes);
- (d) specified events of bankruptcy, insolvency or similar proceedings involving the Issuer;
- (e) the Indenture Trustee ceases to have a valid and enforceable first priority security interest on the assets of the Issuer that are subject to the lien of the Indenture, or such security interest proves not to have been valid or enforceable when granted or purported to have been granted;
- (f) it becomes unlawful for the Issuer to perform or comply with any of its obligations under the Notes, the Indenture or any related document to which it is a party;
- (g) the occurrence of the CAA Early Termination Date as a result of the occurrence of a CAA Early Termination Event; or
- (h) Fannie Mae (or its assignee, if any) fails to make payment of the amount, if any, required to be paid in respect of the Capital Contribution Amount for a Remittance Date pursuant to the Capital Contribution Agreement, which failure continues unremedied for 30 days following receipt of written notice of such failure.

Holders of RCR Notes will be entitled to exercise all the voting or direction rights that are otherwise allocated to the related Exchangeable Notes; <u>provided</u>, <u>however</u>, that Holders of any outstanding RCR Notes (other than the Interest Only RCR Notes) will be entitled to exercise their pro rata shares of 99% of the voting or direction rights that are otherwise allocated to the related Exchangeable Notes, and Holders of any outstanding Interest Only RCR Notes will be entitled to exercise 1% of the voting or direction

	Connecticut Avenue Securities, Series 2019-R05 ONFIDENTIAL PRELIMINARY TERM SHEET
	rights that are otherwise allocated to the related Exchangeable Notes.
	The appointment of a conservator (or other similar official) by a regulator having jurisdiction over Fannie Mae, whether or not Fannie Mae consents to such appointment, will not constitute an Event of Default.
Rights Upon Event of Default	If an "Event of Default" set forth in clauses (a) through (c) of the definition thereof will have occurred and be continuing, and the Indenture Trustee (at the direction of the Majority Noteholders) or the Majority Noteholders have declared the Notes due and payable and such declaration and the consequences of such "Event of Default" and acceleration have not been rescinded and annulled, or if an Event of Default set forth in clauses (d) through (h) of the definition thereof will have occurred, the Issuer agrees that the Indenture Trustee will, upon direction of the Majority Noteholders, to the extent permitted by applicable law, exercise one or more of the following rights, privileges and remedies:
	(i) institute proceedings for the collection of all amounts then payable on the Notes or otherwise payable under the Indenture, whether by declaration or otherwise, enforce any judgment obtained, and collect from the assets of the Issuer any monies adjudged due;
	(ii) exercise any remedies of a secured party under the New York Uniform Commercial Code, as amended, and take any other appropriate action to protect and enforce the rights and remedies of the Noteholders under the Indenture; and
	(iii) exercise any other rights and remedies that may be available at law or in equity.
	If an Event of Default occurs and is continuing, and the Notes have been declared due and payable and such declaration and the consequences of such Event of Default and acceleration have not been rescinded and annulled, the Majority Noteholders may direct the Indenture Trustee to (i) liquidate all assets (other than assets which are held in the form of cash) held in the Cash Collateral Account into cash, (ii) if entitled to do so under the Collateral Administration Agreement, give notice of a CAA Early Termination Event under the Collateral Administration Agreement to Fannie Mae (if the Collateral Administration Agreement has not yet terminated), (iii) demand payment from Fannie Mae of any amounts due under the Collateral Administration Agreement, (iv) demand payment from Fannie Mae (or any assignee thereof, if any) of any amounts due under the Capital Contribution Agreement and (v) distribute from the Note Distribution Account funds in the amounts and priorities as described in the
	1



Indenture.

"Majority Noteholders" means the Holders of at least a majority of the aggregate Class Principal Balance of the outstanding Classes of Notes (without giving effect to exchanges of Exchangeable Notes for RCR Notes); provided, however, that any Notes held by Fannie Mae will be disregarded for such purposes (unless at such time all outstanding Classes of Notes are held by Fannie Mae).

No Noteholder has any right under the Indenture to institute any action or proceeding at law or in equity or in bankruptcy or otherwise, or for the appointment of a receiver or trustee, or for any other remedy, unless:

- (a) the Noteholder has previously given the Indenture Trustee written notice of an Event of Default and of the continuance thereof;
- (b) except as otherwise provided in the Indenture, the Majority Noteholders will have made written request of the Indenture Trustee to institute proceedings in respect of such Event of Default in its own name as Indenture Trustee hereunder and such Holders have offered to the Indenture Trustee indemnity satisfactory to it against the costs, expenses and liabilities to be incurred in compliance with such request;
- (c) the Indenture Trustee for 30 days after its receipt of such notice, request and offer of indemnity set forth in clause (b) above has failed to institute any such proceeding; and
- (d) no direction inconsistent with such written request has been given to the Indenture Trustee during such 30-day period by the Majority Noteholders.

The Majority Noteholders may waive, rescind or annul such declaration of acceleration of the maturity of the Notes as further described in the Indenture.

Holders of such RCR Notes will be entitled to exercise all the voting or direction rights otherwise allocable to the related Exchangeable Notes as further described in the offering memorandum.

ExchangeUnder the Indenture, the Exchange Administrator will be engaged byAdministrationFannie Mae to perform certain administrative functions with respect
to exchanging Exchangeable Notes for RCR Notes and vice versa.
The Exchange Administrator will, among other duties set forth in the
Indenture, administer all exchanges of Exchangeable Notes for RCR



Fannie Mae

Connecticut Avenue Securities, Series 2019-R05 CONFIDENTIAL PRELIMINARY TERM SHEET

Notes and vice versa, which will include receiving notices of requests for such exchanges from Noteholders, accepting the Notes to be exchanged, and giving notice to the Indenture Trustee of all such exchanges. The Exchange Administrator will notify the Indenture Trustee with respect to any exchanges of Exchangeable Notes for RCR Notes (and vice versa) at the time of such exchange, and the Indenture Trustee will make all subsequent payments in accordance with such notice, unless notified of a subsequent exchange by the Exchange Administrator.

INVESTMENT CONSIDERATIONS

United States Federal Tax Consequences	For U.S. federal income tax purposes, the sources of payments on the Notes (as further described in this term sheet) will be structured as regular interests in one or more real estate mortgage investment conduits (each, a "REMIC"). Accordingly, the Issuer will be treated as holding assets in the form of one or more REMIC regular interests for U.S. federal income tax purposes.
	The Issuer will make one or more proper and timely elections to treat certain segregated portions of its assets (exclusive of any assets, rights, obligations and arrangements excluded under the Indenture) as one or more REMICs for U.S. federal income tax purposes.
	For U.S. federal income tax purposes, each of the Offered Notes will represent direct or indirect beneficial ownership of one or more regular interests in a REMIC coupled with rights under a notional principal contract.
	The arrangement under which the RCR Notes are created will be classified as a grantor trust for U.S. federal income tax purposes. The RCR Notes represent beneficial ownership interests in the applicable Exchangeable Notes for U.S. federal income tax purposes.
Investment Company Act Considerations	The Issuer has not registered and will not register with the SEC as an investment company under the Investment Company Act of 1940 in reliance on Section 2(b) of the Investment Company Act of 1940.
Volcker Rule Considerations	The Issuer has been structured so as to not constitute a "covered fund" for purposes of the regulations adopted to implement Section 619 of the Dodd-Frank Wall Street Reform and Consumer Protection Act, commonly known as the Volcker Rule.

	Connecticut Avenue Securities, Series 2019-R05 ONFIDENTIAL PRELIMINARY TERM SHEET
ERISA Considerations	Subject to the terms and considerations in the offering memorandum, the Notes (other than the Class 1B-1 Notes) are eligible to be purchased by employee benefit plans and entities holding the assets of any such plan.
Legal Investment	The Notes will not be "mortgage related securities" for purposes of the Secondary Mortgage Market Enhancement Act of 1984, as amended ("SMMEA"). No representation is or will be made as to the proper characterization of the Notes for legal investment or other purposes, the ability of particular investors to purchase Notes for legal investment or other purposes or the ability of particular investors to purchase the Notes under applicable legal investment or other restrictions.
Commodity Pool	The Issuer is not expected to be considered a "commodity pool" and, therefore, it is expected that there will be no need for a "commodity pool operator" to be registered pursuant to the Commodity Exchange Act. In the event the Issuer is determined to be a "commodity pool" and Fannie Mae does not elect to designate a CAA Early Termination Event in respect of any resulting CAA Trigger Event, the Indenture Trustee will be directed under the Indenture to take reasonable steps to assist Fannie Mae in satisfying any requirements that arise from such a determination and to notify the Noteholders of such steps.
Notes are not Asset-Backed Securities	The Notes are not expected to be "asset-backed securities" as defined under Section $3(a)(79)$ of the Securities Exchange Act of 1934, as amended.
EU Risk Retention	In connection with Article 5(1) of EU Regulation 2017/2402 (the "Securitization Regulation"), Fannie Mae will retain a material net economic interest in the exposure related to the Notes issuance transaction of not less than 5%.
	Each EU-regulated investor should consult with its own legal, accounting, regulatory and other advisors and/or its national regulator to determine whether, and to what extent, the information set forth herein and in the offering memorandum generally is sufficient for such EU-regulated investor to satisfy any due diligence requirements under the Securitization Regulation applicable to it, including, without limitation, whether the commitment of Fannie Mae to retain a material net economic interest in the exposure related to the Notes issuance transaction is sufficient to satisfy the retention requirements under the Securitization Regulation. Any such EU-regulated investor is required to independently assess and determine the sufficiency of the information described in the offering memorandum for the purposes of complying with any due diligence requirements under the

🕙 Fannie Mae	Connecticut Avenue Securities, Series 2019-R05 CONFIDENTIAL PRELIMINARY TERM SHEET
	Securitization Regulation applicable to it.
Notes Not Listed	At the time of issuance, the Notes are not expected to be listed on any national securities exchange or traded on any automated quotation systems of any registered securities association.
Registration and Denomination	The Notes will be issuable in book-entry form through DTC, Euroclear and Clearstream in minimum denominations of \$10,000 with integral multiples of \$1 in excess thereof. The Notes are being offered only to "Qualified Institutional Buyers" (as defined in Rule 144A under the Securities Act) and in offshore transactions to persons who are not "U.S. persons" in reliance on Regulation S under the Securities Act.
Record Date	The business day preceding a Payment Date, with respect to beneficial interests in book-entry Notes and the last business day of the preceding month of a Payment Date, with respect to definitive Notes.

EXAMPLE OF PAYMENTS

The following sets forth an example of reporting of principal payments from borrowers on the Reference Obligations and payments on the Notes for the Payment Date in August 2019:

June 1 through June 30 June 30	Reporting Period Delinquency	The Master Servicer will report principal payments on the Reference Obligations received during the related Reporting Period June 1 through June 30) from borrowers including scheduled principal and full and partial principal prepayments. The Master Servicer will report the MBA
	Determination Date	delinquency status on the Reference Obligations determined as of the Delinquency Determination Date (June 30).
August 12	Master Servicer Remittance Date	Master Servicer will provide remittance file in respect of the Reference Obligations to the Indenture Trustee on or prior to the 8th business day of each month.
August 23	Record Date	Distributions on each Payment Date will be made to Holders of record for all classes of Notes as of the business day immediately preceding such Payment Date.
August 23	Remittance Date	One business day prior to the Payment Date, the Indenture Trustee withdraws from the Cash Collateral Account (i) amounts payable to Fannie Mae under the Collateral Administration Agreement and (ii) amounts for deposit to the Note Distribution Account. In addition, Fannie Mae deposits to the Note Distribution Account amounts required under the Collateral Administration Agreement and the Capital Contribution Account are payable to Noteholders on the Payment Date.
August 26	Payment Date	On the 25th day of each month (or if the 25th day is not a business day, the next business day), the Issuer will make payments to Noteholders.

Succeeding months will follow the same pattern.



CONNECTICUT AVENUE SECURITIES, SERIES 2019-R05 RCR NOTES AVAILABLE COMBINATIONS AND RECOMBINATIONS

Combination	Class of Exchangeable or RCR Note	Maximum Original Balance / Notional Amount (\$)	Exchange Proportions (%) ⁽¹⁾	Class of RCR Note	Maximum Original Balance / Notional Amount (\$)	Exchange Proportions (%) ⁽¹⁾	Class Coupon (%)	Expected Ratings (S&P/KBRA)
1	1M-2A	\$180,574,000	33.33333333333%	1M-2	\$541,722,000	100.000000000%	1mL +%	B+ (sf) / BB (sf)
	1M-2B	\$180,574,000	33.33333333333%					
	1M-2C	\$180,574,000	33.33333333333%					
2	1M-2A	\$180,574,000	100.000000000%	1E-A1	\$180,574,000	100.000000000%	1mL +%	BBB (sf) / BBB (sf)
				1A-I1	\$180,574,000 (2)	100.000000000%	%(3)	BBB (sf) / BBB (sf)
3	1M-2A	\$180,574,000	100.000000000%	1E-A2	\$180,574,000	100.000000000%	1mL +%	BBB (sf) / BBB (sf)
				1A-I2	\$180,574,000 (2)	100.000000000%	% ⁽³⁾	BBB (sf) / BBB (sf)
4	1M-2A	\$180,574,000	100.000000000%	1E-A3	\$180,574,000	100.000000000%	1mL +%	BBB (sf) / BBB (sf)
				1A-I3	\$180,574,000 (2)	100.000000000%	% ⁽³⁾	BBB (sf) / BBB (sf)
5	1M-2A	\$180,574,000	100.000000000%	1E-A4	\$180,574,000	100.000000000%	1mL +%	BBB (sf) / BBB (sf)
				1A-I4	\$180,574,000 (2)	100.000000000%	%(3)	BBB (sf) / BBB (sf)
6	1M-2B	\$180,574,000	100.000000000%	1E-B1	\$180,574,000	100.000000000%	1mL +%	BB+ (sf) / BBB- (sf)
				1B-I1	\$180,574,000 (2)	100.000000000%	% ⁽³⁾	BB+ (sf) / BBB- (sf)
7	1M-2B	\$180,574,000	100.000000000%	1E-B2	\$180,574,000	100.000000000%	1mL +%	BB+ (sf) / BBB- (sf)
				1B-I2	\$180,574,000 (2)	100.000000000%	% ⁽³⁾	BB+ (sf) / BBB- (sf)
8	1M-2B	\$180,574,000	100.000000000%	1E-B3	\$180,574,000	100.000000000%	1mL +%	BB+ (sf) / BBB- (sf)
				1B-I3	\$180,574,000 (2)	100.000000000%	% ⁽³⁾	BB+ (sf) / BBB- (sf)
9	1M-2B	\$180,574,000	100.000000000%	1E-B4	\$180,574,000	100.000000000%	1mL +%	BB+ (sf) / BBB- (sf)
				1B-I4	\$180,574,000 (2)	100.000000000%	% ⁽³⁾	BB+ (sf) / BBB- (sf)
10	1M-2C	\$180,574,000	100.000000000%	1E-C1	\$180,574,000	100.000000000%	1mL +%	B+ (sf) / BB (sf)
				1C-I1	\$180,574,000 (2)	100.000000000%	%^{(3)}	B+ (sf) / BB (sf)
11	1M-2C	\$180,574,000	100.000000000%	1E-C2	\$180,574,000	100.000000000%	1mL +%	B+ (sf) / BB (sf)
				1C-I2	\$180,574,000 (2)	100.000000000%	% ⁽³⁾	B+ (sf) / BB (sf)
12	1M-2C	\$180,574,000	100.000000000%	1E-C3	\$180,574,000	100.000000000%	1mL +%	B+ (sf) / BB (sf)
				1C-I3	\$180,574,000 (2)	100.000000000%	% ⁽³⁾	B+ (sf) / BB (sf)
13	1M-2C	\$180,574,000	100.000000000%	1E-C4	\$180,574,000	100.000000000%	1mL +%	B+ (sf) / BB (sf)
				1C-I4	\$180,574,000 (2)	100.000000000%	%^{(3)}	B+ (sf) / BB (sf)
14	1E-A1	\$180,574,000	50.000000000%	1E-D1	\$361,148,000	100.000000000%	1mL +%	BB+ (sf) / BBB- (sf)
	1E-B1	\$180,574,000	50.000000000%					
15	1E-A2	\$180,574,000	50.000000000%	1E-D2	\$361,148,000	100.000000000%	1mL +%	BB+ (sf) / BBB- (sf)
	1E-B2	\$180,574,000	50.000000000%					
16	1E-A3	\$180,574,000	50.000000000%	1E-D3	\$361,148,000	100.000000000%	1mL +%	BB+ (sf) / BBB- (sf)
	1E-B3	\$180,574,000	50.000000000%					
17	1E-A4	\$180,574,000	50.000000000%	1E-D4	\$361,148,000	100.000000000%	1mL +%	BB+ (sf) / BBB- (sf)
	1E-B4	\$180,574,000	50.000000000%					
18	1M-2A	\$180,574,000	50.000000000%	1E-D5	\$361,148,000	100.000000000%	1mL +%	BB+ (sf) / BBB- (sf)
	1M-2B	\$180,574,000	50.000000000%					
19	1E-B1	\$180,574,000	50.000000000%	1E-F1	\$361,148,000	100.000000000%	1mL +%	B+ (sf) / BB (sf)
	1E-C1	\$180,574,000	50.000000000%					
20	1E-B2	\$180,574,000	50.000000000%	1E-F2	\$361,148,000	100.000000000%	1mL +%	B+ (sf) / BB (sf)
	1E-C2	\$180,574,000	50.000000000%					



Combination	Class of Exchangeable or RCR Note	Maximum Original Balance / Notional Amount (\$)	Exchange Proportions (%) ⁽¹⁾	Class of RCR Note	Maximum Original Balance / Notional Amount (\$)	Exchange Proportions (%) ⁽¹⁾	Class Coupon (%)	Expected Ratings (S&P/KBRA)
21	1E-B3	\$180,574,000	50.000000000%	1E-F3	\$361,148,000	100.000000000%	1mL +%	B+ (sf) / BB (sf)
	1E-C3	\$180,574,000	50.000000000%					
22	1E-B4	\$180,574,000	50.000000000%	1E-F4	\$361,148,000	100.000000000%	1mL +%	B+ (sf) / BB (sf)
	1E-C4	\$180,574,000	50.000000000%					
23	1M-2B	\$180,574,000	50.000000000%	1E-F5	\$361,148,000	100.000000000%	1mL +%	B+ (sf) / BB (sf)
	1M-2C	\$180,574,000	50.000000000%					
24	1A-I1	\$180,574,000 ⁽²⁾	50.000000000%	1-X1	\$361,148,000 (2)	100.000000000%	%^{(4)}	BB+ (sf) / BBB- (sf)
	1B-I1	\$180,574,000 (2)	50.000000000%					
25	1A-I2	\$180,574,000 (2)	50.000000000%	1-X2	\$361,148,000 (2)	100.000000000%	%^{(4)}	BB+ (sf) / BBB- (sf)
	1B-I2	\$180,574,000 (2)	50.000000000%					
26	1A-I3	\$180,574,000 (2)	50.000000000%	1-X3	\$361,148,000 (2)	100.000000000%	%^{(4)}	BB+ (sf) / BBB- (sf)
	1B-I3	\$180,574,000 (2)	50.000000000%					
27	1A-I4	\$180,574,000 (2)	50.000000000%	1-X4	\$361,148,000 (2)	100.000000000%	%(4)	BB+ (sf) / BBB- (sf)
	1B-I4	\$180,574,000 (2)	50.000000000%					
28	1B-I1	\$180,574,000 (2)	50.000000000%	1-Y1	\$361,148,000 (2)	100.000000000%	<u>%</u> ⁽⁴⁾	B+ (sf) / BB (sf)
	1C-I1	\$180,574,000 (2)	50.000000000%					
29	1B-I2	\$180,574,000 (2)	50.000000000%	1-Y2	\$361,148,000 (2)	100.000000000%	%^{(4)}	B+ (sf) / BB (sf)
	1C-I2	\$180,574,000 ⁽²⁾	50.000000000%					
30	1B-I3	\$180,574,000 (2)	50.000000000%	1-Y3	\$361,148,000 (2)	100.000000000%	%(4)	B+ (sf) / BB (sf)
	1C-I3	\$180,574,000 (2)	50.000000000%					
31	1B-I4	\$180,574,000 (2)	50.000000000%	1-Y4	\$361,148,000 (2)	100.000000000%	%(4)	B+ (sf) / BB (sf)
	1C-I4	\$180,574,000 ⁽²⁾	50.000000000%					
32	1M-2C	\$180,574,000	100.000000000%	1-J1	\$180,574,000 (5)	100.000000000%	(6)	B+ (sf) / BB (sf)
	1-X1	\$361,148,000 (2)	200.000000000%					
33	1M-2C	\$180,574,000	100.000000000%	1-J2	\$180,574,000 (5)	100.000000000%	(6)	B+ (sf) / BB (sf)
	1-X2	\$361,148,000 (2)	200.000000000%					
34	1M-2C	\$180,574,000	100.000000000%	1-J3	\$180,574,000 (5)	100.000000000%	(6)	B+ (sf) / BB (sf)
	1-X3	\$361,148,000 (2)	200.000000000%					
35	1M-2C	\$180,574,000	100.000000000%	1-J4	\$180,574,000 (5)	100.000000000%	(6)	B+ (sf) / BB (sf)
	1-X4	\$361,148,000 (2)	200.000000000%					
36	1E-F5	\$361,148,000	100.000000000%	1-K1	\$361,148,000 (5)	100.000000000%	(6)	B+ (sf) / BB (sf)
	1A-I1	\$180,574,000 (2)	50.000000000%					
37	1E-F5	\$361,148,000	100.000000000%	1-K2	\$361,148,000 (5)	100.000000000%	(6)	B+ (sf) / BB (sf)
	1A-I2	\$180,574,000 ⁽²⁾	50.000000000%					
38	1E-F5	\$361,148,000	100.000000000%	1-K3	\$361,148,000 (5)	100.000000000%	(6)	B+ (sf) / BB (sf)
	1A-I3	\$180,574,000 ⁽²⁾	50.000000000%					
39	1E-F5	\$361,148,000	100.000000000%	1-K4	\$361,148,000 (5)	100.000000000%	(6)	B+ (sf) / BB (sf)
	1A-I4	\$180,574,000 ⁽²⁾	50.000000000%					
40	1M-2	\$541,722,000	100.000000000%	1M-2Y	\$541,722,000 (7)	100.000000000%	(8)	B+ (sf) / BB (sf)
				1M-2X	\$541,722,000 ⁽²⁾	100.000000000%	(9)	B+ (sf) / BB (sf)
41	1B-1	\$225,717,000	100.000000000%	1B-1Y	\$225,717,000 (7)	100.000000000%	(8)	NR / NR
				1B-1X	\$225,717,000 (2)	100.000000000%	(9)	NR / NR

(1) Exchange proportions are constant proportions of the original Class Principal Balances or Class Notional Amounts, as applicable, of the Class or Classes of Exchangeable or RCR Notes being exchanged. For any combinations that include both a Class of Notes with a Class Notional Amount and a Class of Notes with a Class Principal Balance, the exchange proportion shown relates to the aggregate original Class Principal Balance of the Class or Classes of Exchangeable or RCR Notes being received in such exchange. In accordance with the exchange proportions, Holders of Exchangeable Notes may exchange those Notes for RCR Notes, and vice versa. In addition, Holders of certain Classes of RCR Notes may exchange those Notes for RCR Notes, and vice versa.

(2) This Class is an interest only class with a Class Notional Amount as of any Payment Date equal to a specified percentage of the outstanding Class Principal Balance of the related Class of Exchangeable or RCR Note or Notes.

(3) The interest payment on each of these Classes of Interest Only RCR Notes for a Payment Date represents a portion of the interest payment on the Class of Exchangeable Notes included in the related Combination for that Payment Date. For any Payment Date for which One-Month LIBOR is



Fannie Mae^{*}

Connecticut Avenue Securities, Series 2019-R05 CONFIDENTIAL PRELIMINARY TERM SHEET

less than the applicable value set forth below (the "Negative LIBOR Trigger"), the interest payment on the specified Class of Interest Only RCR Notes will be calculated as the lesser of (x) the amount calculated based on the Class Coupon set forth above for that Class and (y) the excess of (i) the interest amount payable on the related Class of Exchangeable Notes for that Payment Date over (ii) the interest amount payable on the Class of floating rate RCR Notes included in the same Combination for that Payment Date.

Class of Interest Only RCR Notes	Negative LIBOR Trigger
Class 1A-I1 Notes	%
Class 1A-I2 Notes	%
Class 1A-I3 Notes	%
Class 1A-I4 Notes	%
Class 1B-I1 Notes	%
Class 1B-I2 Notes	%
Class 1B-I3 Notes	%
Class 1B-I4 Notes	%
Class 1C-I1 Notes	%
Class 1C-I2 Notes	%
Class 1C-I3 Notes	%
Class 1C-I4 Notes	%

(4) The interest payment on each of these Classes of Interest Only RCR Notes for a Payment Date represents a portion of the interest payments on the Classes of RCR Notes included in the related Combination for that Payment Date. For any Payment Date for which One-Month LIBOR is less than the applicable Negative LIBOR Trigger set forth below, the interest payment on the specified Class of Interest Only RCR Notes will be calculated as the lesser of (x) the amount calculated based on the Class Coupon set forth above for that Class and (y) the aggregate of the interest amounts payable on the Classes of RCR Notes included in the same Combination that were exchanged for the specified Class of Interest Only RCR Notes for that Payment Date.

Class of Interest Only RCR Notes	Negative LIBOR Trigger
Class 1-X1 Notes	%
Class 1-X2 Notes	%
Class 1-X3 Notes	%
Class 1-X4 Notes	%
Class 1-Y1 Notes	%
Class 1-Y2 Notes	%
Class 1-Y3 Notes	%
Class 1-Y4 Notes	%

- (5) This Class has a Class Principal Balance as of any Payment Date equal to a specified percentage of the outstanding Class Principal Balance of the related Class of Exchangeable or RCR Notes that has a Class Principal Balance; provided, however that if the Class Principal Balance of the related Class of Exchangeable or RCR Notes that has a Class Principal Balance has been reduced to zero and the Class Notional Amount of the related Class of Exchangeable or RCR Notes with a Class Notional Amount is greater than zero, then this Class will no longer have a Class Principal Balance.
- (6) The interest payment on each of these Classes of RCR Notes for a Payment Date represents the sum of the interest payments on the Classes of RCR Notes included in the related Combination for that Payment Date. The Class Coupon for each of these Classes of RCR Notes with respect to any Payment Date will be a fraction, expressed as a per annum rate, equal to (i) the aggregate interest amount payable on such Payment Date in respect of the Classes of Notes included in the applicable Combination and exchanged for such Class of RCR Notes, divided by (ii) the Class Principal Balance of such Class of RCR Notes immediately prior to such Payment Date, multiplied by (iii) a fraction, the numerator of which is 360 and the denominator of which is the actual number of days in the related Notes Accrual Period; provided, that on any Payment Date following the reduction of the Class Principal Balance of such Class of RCR Notes included in the applicable Combination the applicable Combination the interest accrued on the remaining Class of Interest Only RCR Notes included in the applicable Combination that was exchanged for such Class of RCR Notes.
- ⁽⁷⁾ This Class has an outstanding Class Principal Amount as of any Payment Date equal to the outstanding Class Principal Balance of the related Class of Exchangeable Notes or RCR Notes.
- (8) The interest payment on this Class of RCR Notes for a Payment Date represents the portion of such interest that is received in respect of the REMIC regular interest component of the related Class of Exchangeable Notes or RCR Notes.

(9) The interest payment on this Class of Interest Only RCR Notes for a Payment Date represents the portion of such interest attributable to a notional principal contract and does not constitute interest in respect of the REMIC regular interest component of the related Class of Exchangeable Notes or RCR Notes.



GLOSSARY OF CERTAIN DEFINED TERMS

"Credit Event Amount" means, with respect to each Payment Date, the aggregate amount of the Credit Event UPB of all Credit Event Reference Obligations for the related Reporting Period.

"Credit Event Net Gain" means, with respect to any Credit Event Reference Obligation, an amount equal to the *excess*, if any, of:

- (a) the related Net Liquidation Proceeds, over
- (b) the *sum* of:
 - (i) the related Credit Event UPB;

(ii) the total amount of prior principal forgiveness modifications (excluding any reduction in principal balance that resulted from the origination of a High LTV Refinance Reference Obligation), if any, on the related Credit Event Reference Obligation; and

(iii) delinquent accrued interest thereon, calculated at the applicable Current Accrual Rate from the related last-paid interest date through the date such Reference Obligation has been reported as a Credit Event Reference Obligation.

"Credit Event Net Loss" means, with respect to any Credit Event Reference Obligation, an amount equal to the *excess*, if any, of:

- (a) the sum of:
 - (i) the related Credit Event UPB;

(ii) the total amount of prior principal forgiveness modifications (excluding any reduction in principal balance that resulted from the origination of a High LTV Refinance Reference Obligation), if any, on the related Credit Event Reference Obligation; and

(iii) delinquent accrued interest thereon, calculated at the related Current Accrual Rate from the related last paid interest date through the date such Reference Obligation has been reported as a Credit Event Reference Obligation, *over*

(b) the related Net Liquidation Proceeds.

As indicated below, the Net Liquidation Proceeds for any Credit Event Reference Obligation will be determined based on the proceeds received (net of related expenses and credits) during the period including the month in which such Reference Obligation became a Credit Event Reference Obligation together with the immediately following three-month period. Any proceeds or expenses received or incurred thereafter with respect to such Credit Event Reference

Obligation will be determined on a monthly basis for inclusion in the calculation of the Principal Recovery Amount or Principal Loss Amount, as applicable.

"Credit Event Reference Obligation" means, with respect to any Payment Date, any Reference Obligation with respect to which a Credit Event has occurred.

"Credit Event UPB" means, with respect to each Credit Event Reference Obligation, the unpaid principal balance of such Reference Obligation as of the end of the Reporting Period related to the Payment Date that it became a Credit Event Reference Obligation.

"Current Accrual Rate" means, with respect to each Payment Date and any Reference Obligation, the current mortgage rate, less the greater of (i) the related servicing fee rate and (ii) 35 basis points.

"Delinquency Test" means, for any Payment Date, a test that will be satisfied if:

(a) the sum of the Distressed Principal Balance for the current Payment Date and each of the preceding five Payment Dates, divided by six, is less than

(b) 40% of the excess of (i) the product of (x) the Subordinate Percentage and (y) the aggregate unpaid principal balance of the Reference Obligations as of the preceding Payment Date over (ii) the Principal Loss Amount for the current Payment Date.

"Distressed Principal Balance" means, for any Payment Date, the aggregate unpaid principal balance of the Reference Obligations that are 90 days or more delinquent or are otherwise in foreclosure, bankruptcy or REO status.

"High LTV Refinance Option" means Fannie Mae's high loan-to-value refinance program, effective October 1, 2017, designed to provide refinance opportunities to borrowers with existing Fannie Mae mortgages who are current in their mortgage payments but whose loanto-value ratios exceed the maximum permitted for standard refinance products under the Selling Guide.

"Minimum Credit Enhancement Test" means, with respect to any Payment Date, a test that will be satisfied if the Subordinate Percentage (solely for purposes of such test, rounded to the sixth decimal place) is greater than or equal to 5.000000%.

"Net Liquidation Proceeds" means, with respect to any Credit Event Reference Obligation, the sum of the related liquidation proceeds and any proceeds received from the related servicer in connection with such Credit Event Reference Obligation, less related expenses and credits, including but not limited to taxes and insurance, legal costs, maintenance and preservation costs, in each case during the period including the month in which such Reference Obligation became a Credit Event Reference Obligation together with the immediately following three-month period.

"Original Accrual Rate" means, with respect to any Reference Obligation, the mortgage rate as of the Cut-off Date or, in the case of a High LTV Refinance Reference Obligation, the origination date, less the greater of (i) the related servicing fee and (ii) 35 basis points.

"Preliminary Class Notional Amount" means, for a Payment Date and Reference Tranche, an amount equal to the Class Notional Amount of a Reference Tranche immediately prior to such Payment Date after the application of the Preliminary Tranche Write-down Amount in accordance with the priorities set forth in the Allocation of Tranche Write-down Amount for the related Notes and after the application of the Preliminary Tranche Write-up Amount in accordance with the priorities set forth in the Allocation of Tranche Write-up Amount in

"Preliminary Principal Loss Amount" means, for a Payment Date, an amount equal to the Principal Loss Amount computed without giving effect to clause (d) of the definition of Principal Loss Amount.

"Preliminary Tranche Write-down Amount" means, for a Payment Date, and amount equal to the Tranche Write-down Amount computed using the Preliminary Principal Loss Amount instead of the Principal Loss Amount.

"Preliminary Tranche Write-up Amount" means, for a Payment Date, an amount equal to the Tranche Write-up Amount computed using the Preliminary Principal Loss Amount instead of the Principal Loss Amount.

"Projected Recovery Amount" means, as of the Termination Date, the aggregate amount of subsequent recoveries, net of expenses and credits, projected to be received on the Reference Pool, calculated based on a formula to be derived by Fannie Mae from the actual net recovery experience for the Reference Pool during the 30-month period immediately preceding the Termination Date, plus any additional amount determined by Fannie Mae in its sole discretion to be appropriate for purposes of the foregoing projection in light of then-current market conditions. Information regarding the formula and results of the related calculations will be provided to Holders through Payment Date statements in advance of the Termination Date. In the absence of manifest error, Fannie Mae's determination of the Projected Recovery Amount will be final.

"Senior Percentage" means, with respect to each Payment Date, the percentage equivalent of a fraction, the numerator of which is the Class Notional Amount of the Senior Reference Tranche immediately prior to such Payment Date and the denominator of which is the aggregate unpaid principal balance of the Reference Obligations at the end of the previous Reporting Period.

"Subordinate Percentage" means, with respect to each Payment Date and the Notes, 100% minus the Senior Percentage for such Payment Date.

Weighted Average Life and Modeling Assumptions

Weighted average life of a Class of Notes refers to the average amount of time that will elapse from the date of issuance of such Class of Notes until each dollar is distributed and any Tranche Write-down Amount is allocated in reduction of its principal balance. The weighted average lives of the Notes will be influenced by, among other things, the rate at which principal of the mortgage loans that are Reference Obligations is paid, which may be in the form of scheduled amortization, prepayments or liquidations and the timing and rate of allocation of Tranche Writedown Amounts and Tranche Write-up Amounts.

Prepayments on mortgage loans are commonly measured relative to a constant prepayment standard or model. The model used in this term sheet for the Reference Obligations is a Constant Prepayment Rate (or "CPR"). CPR assumes that the outstanding principal balance of a pool of mortgage loans prepays at a specified constant annual rate. In projecting monthly cashflows, this rate is converted to an equivalent monthly rate. CPR does not purport to be either a historical description of the prepayment experience of mortgage loans or a prediction of the anticipated rate of prepayment of any mortgage loans, including the Reference Obligations. The percentages of CPR in the tables below do not purport to be historical description of relative prepayment experience Obligations. Variations in the prepayment experience and the principal balance of the Reference Obligations that prepay may increase or decrease the percentages of initial Class Principal Balance (and weighted average lives) shown in the following tables. Such variations may occur even if the average prepayment experience of all such Reference Obligations equals any of the specified percentages of CPR.

The Weighted Average Life Tables, Declining Balances Tables, Credit Event Sensitivity Tables, Cumulative Note Write-down Amount Tables and Yield Tables below were prepared based on the following assumptions (collectively, the "Modeling Assumptions"):

- (1) the initial Class Principal Balances or Class Notional Amounts are as set forth in the table on page 4;
- (2) the scheduled monthly payment for each Reference Obligation is based on its outstanding principal balance, current mortgage rate and remaining amortization term to maturity so that it will fully amortize in amounts sufficient for the repayment thereof over its remaining amortization term to maturity;
- each monthly payment of scheduled principal and interest on the Reference
 Obligations is timely received on the first day of each month commencing in July 2019;
- (4) other than with respect to the Declining Balances Tables, the Reference Obligations experience Credit Events at the indicated CDR percentages and there is no lag between the related Credit Event Amounts and the application of any related Recovery Principal; the Principal Loss Amount is equal to 25% of the Credit Event Amount; in the case of the Declining Balances Tables, it is assumed that no Credit Events occur;
- (5) the Delinquency Test is satisfied for each Payment Date;



Fannie Mae^{*}

Connecticut Avenue Securities, Series 2019-R05 CONFIDENTIAL PRELIMINARY TERM SHEET

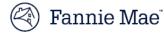
- (6) principal prepayments in full on the Reference Obligations are received on the last day of each month beginning in the calendar month prior to the month in which the first Payment Date occurs;
- (7) there are no partial principal prepayments on the Reference Obligations;
- (8) the Reference Obligations prepay at the indicated CPR percentages;
- (9) except as specified in the tables, there are no defaults or delinquencies on the Reference Obligations;
- (10) Payment Dates occur on the 25th day of each month commencing in August 2019;
- (11) Remittance Dates occur on the 24th day of each month commencing in August 2019;
- (12) there are no purchases, removals, reinstatements, or substitutions of Reference Obligations;
- (13) there are no Modification Events or data corrections in connection with the Reference Obligations;
- (14) the Maturity Date is the Payment Date in July 2039;
- (15) there is no Early Redemption Option exercised (except in the case of Weighted Average Life (years) to Early Redemption Date);
- (16) the Closing Date is August 7, 2019;
- (17) one-month LIBOR stays constant at 2.26600%;
- (18) the Reference Obligations are aggregated into the assumed mortgage loans having the characteristics as described in "Assumed Characteristics of the Reference Obligations as of the Cut-off Date";
- (19) there are no Reversed Credit Event Reference Obligations;
- (20) the Projected Recovery Amount is zero;
- (21) there are no Originator Rep and Warranty Settlements;
- (22) the Collateral Administration Agreement does not terminate prior to the Payment Date in July 2039 (except in the case of Weighted Average Life (years) to Early Redemption Date);
- (23) there is no Event of Default under the Indenture;
- (24) there are no losses or delays in the liquidation of Eligible Investments in the Cash Collateral Account; and
- (25) the Class 1M-1 margin is equal to 0.75%, the Class 1M-2 margin is equal to 2.10% and the Class 1B-1 margin is equal to 4.40%.

The following default sensitivity tables assume a constant rate of Reference Obligations becoming Credit Event Reference Obligations each month relative to the then outstanding aggregate principal balance of Reference Obligations. This credit event rate (or "CDR") does not purport to be either an historical description of the default experience of the Reference Obligations or a prediction of the anticipated rate of defaults on the Reference Obligations. The rate and extent of actual defaults experienced on the Reference Obligations are likely to differ from those assumed and may differ significantly. A rate of 1.0% CDR assumes Reference Obligations become Credit Event Reference Obligations at an annual rate of 1.0% which remains in effect through the remaining lives of such Reference Obligations. Further, it is unlikely the Reference Obligations will become Credit Event Reference Obligations at any specified percentage of CDR.



Assumed Reference Obligation Group Number	Outstanding Principal Balance (\$)	Remaining Term to Maturity (months)	Original Term to Maturity (months)	Current Mortgage Rate (%)
1	618,320.85	353	360	3.625
2	3,493,017.49	356	360	3.750
3	11,614,168.59	355	360	3.875
4	36,863,891.04	355	359	3.997
5	79,063,595.91	356	360	4.124
6	387,916,879.55	356	359	4.248
7	644,048,507.32	356	359	4.374
8	1,130,311,434.74	356	360	4.499
9	1,656,909,299.28	356	360	4.621
10	2,747,384,121.07	356	360	4.749
11	4,344,682,768.35	356	360	4.874
12	2,525,549,630.60	355	359	4.994
13	1,921,149,871.21	356	360	5.124
14	2,229,341,611.27	355	360	5.249
15	1,367,517,319.02	355	359	5.374
16	1,091,398,674.69	355	359	5.499
17	838,111,107.96	356	360	5.624
18	1,004,481,088.34	355	360	5.749
19	767,194,091.67	355	360	5.875
20	368,896,011.78	355	360	5.995
21	284,483,030.02	355	359	6.125
22	171,724,035.81	355	360	6.249
23	87,697,338.06	356	360	6.375
24	33,053,365.03	355	360	6.500
25	22,799,865.48	356	360	6.625
26	2,038,844.90	354	360	6.750
27	1,424,067.62	356	360	6.875

Assumed Characteristics of the Reference Obligations as of the Cut-off Date



Declining Balances Tables

Percentages of Original Class Principal Balances Outstanding and Weighted Average Lives

				Cl	ass 1M-1			
				CPR Prepag	yment Assun	nption		
Date	<u>0%</u>	<u>5%</u>	<u>10%</u>	<u>15%</u>	<u>20%</u>	<u>25%</u>	<u>30%</u>	<u>35%</u>
Closing Date	100	100	100	100	100	100	100	100
July 25, 2020	93	93	81	57	30	13	0	0
July 25, 2021	86	72	30	0	0	0	0	0
July 25, 2022	78	43	0	0	0	0	0	0
July 25, 2023	70	16	0	0	0	0	0	0
July 25, 2024	61	0	0	0	0	0	0	0
July 25, 2025	52	0	0	0	0	0	0	0
July 25, 2026	43	0	0	0	0	0	0	0
July 25, 2027	33	0	0	0	0	0	0	0
July 25, 2028	23	0	0	0	0	0	0	0
July 25, 2029	12	0	0	0	0	0	0	0
July 25, 2030	*	0	0	0	0	0	0	0
July 25, 2031	0	0	0	0	0	0	0	0
July 25, 2032	0	0	0	0	0	0	0	0
July 25, 2033	0	0	0	0	0	0	0	0
July 25, 2034	0	0	0	0	0	0	0	0
July 25, 2035	0	0	0	0	0	0	0	0
July 25, 2036	0	0	0	0	0	0	0	0
July 25, 2037	0	0	0	0	0	0	0	0
July 25, 2038	0	0	0	0	0	0	0	0
July 25, 2039	0	0	0	0	0	0	0	0
Weighted Average Life (years) to Maturity	6.03	2.75	1.61	1.11	0.81	0.71	0.56	0.51
Weighted Average Life (years) to Early Redemption Date**	5.12	2.75	1.61	1.11	0.81	0.71	0.56	0.51

*Indicates a number that is greater than 0.0% but less than 0.5%.

** The Early Redemption Date occurs on the first eligible Payment Date.



) Fannie Mae

Connecticut Avenue Securities, Series 2019-R05 CONFIDENTIAL PRELIMINARY TERM SHEET

	Class 1M-2 CPR Prepayment Assumption							
Date	<u>0%</u>	<u>5%</u>	<u>10%</u>	<u>15%</u>	<u>20%</u>	<u>25%</u>	<u>30%</u>	<u>35%</u>
Closing Date	100	100	100	100	100	100	100	100
July 25, 2020	100	100	100	100	100	100	94	86
July 25, 2021	100	100	100	95	77	64	49	36
July 25, 2022	100	100	94	71	50	34	17	4
July 25, 2023	100	100	77	51	28	11	0	0
July 25, 2024	100	96	61	33	11	0	0	0
July 25, 2025	100	85	48	19	0	0	0	0
July 25, 2026	100	76	36	7	0	0	0	0
July 25, 2027	100	66	25	0	0	0	0	0
July 25, 2028	100	57	16	0	0	0	0	0
July 25, 2029	100	49	7	0	0	0	0	0
July 25, 2030	100	41	0	0	0	0	0	0
July 25, 2031	95	33	0	0	0	0	0	0
July 25, 2032	90	26	0	0	0	0	0	0
July 25, 2033	84	19	0	0	0	0	0	0
July 25, 2034	78	13	0	0	0	0	0	0
July 25, 2035	72	7	0	0	0	0	0	0
July 25, 2036	66	1	0	0	0	0	0	0
July 25, 2037	59	0	0	0	0	0	0	0
July 25, 2038	52	0	0	0	0	0	0	0
July 25, 2039	0	0	0	0	0	0	0	0
Weighted Average Life (years) to Maturity Weighted Average Life (years) to Early Redemption	17.67	10.21	6.15	4.26	3.17	2.58	2.08	1.78
Date*	6.97	6.68	5.48	4.24	3.17	2.58	2.08	1.78

*The Early Redemption Date occurs on the first eligible Payment Date.



Fannie Mae[°]

Connecticut Avenue Securities, Series 2019-R05 CONFIDENTIAL PRELIMINARY TERM SHEET

					s 1B-1			
				PR Prepayn	_			
Date	<u>0%</u>	<u>5%</u>	<u>10%</u>	<u>15%</u>	<u>20%</u>	<u>25%</u>	<u>30%</u>	<u>35%</u>
Closing Date	100	100	100	100	100	100	100	100
July 25, 2020	100	100	100	100	100	100	100	100
July 25, 2021	100	100	100	100	100	100	100	100
July 25, 2022	100	100	100	100	100	100	100	100
July 25, 2023	100	100	100	100	100	100	89	61
July 25, 2024	100	100	100	100	100	86	53	30
July 25, 2025	100	100	100	100	93	57	29	10
July 25, 2026	100	100	100	100	67	35	12	0
July 25, 2027	100	100	100	93	47	19	*	0
July 25, 2028	100	100	100	72	31	7	0	0
July 25, 2029	100	100	100	55	19	0	0	0
July 25, 2030	100	100	99	41	9	0	0	0
July 25, 2031	100	100	83	29	1	0	0	0
July 25, 2032	100	100	69	20	0	0	0	0
July 25, 2033	100	100	56	11	0	0	0	0
July 25, 2034	100	100	45	5	0	0	0	0
July 25, 2035	100	100	35	0	0	0	0	0
July 25, 2036	100	100	26	0	0	0	0	0
July 25, 2037	100	89	18	0	0	0	0	0
July 25, 2038	100	76	11	0	0	0	0	0
July 25, 2039	0	0	0	0	0	0	0	0
Weighted Average Life (years) to Maturity Weighted Average Life (years) to Early Redemption	19.97	19.46	14.95	10.79	8.18	6.56	5.35	4.52
Date**	6.97	6.97	6.97	6.97	6.77	6.13	5.13	4.32

*Indicates a number that is greater than 0.0% but less than 0.5%.

**The Early Redemption Date occurs on the first eligible Payment Date.

Credit Event Sensitivity Table

Cumulative Credit Events (as % of the Cut-off Date Balance)

CDR	<u>0% CPR</u>	<u>5% CPR</u>	<u>10% CPR</u>	<u>15% CPR</u>	<u>20% CPR</u>	<u>25% CPR</u>	<u>30% CPR</u>	<u>35% CPR</u>
0.00%	0.00%	0.00%	0.00%	0.00%	0.00%	0.00%	0.00%	0.00%
0.25%	3.87%	2.56%	1.79%	1.33%	1.02%	0.82%	0.67%	0.57%
0.50%	7.58%	5.04%	3.54%	2.62%	2.03%	1.63%	1.34%	1.13%
0.75%	11.14%	7.43%	5.24%	3.89%	3.02%	2.43%	2.00%	1.68%
1.00%	14.55%	9.74%	6.89%	5.13%	3.99%	3.21%	2.65%	2.23%
1.50%	20.96%	14.12%	10.06%	7.54%	5.89%	4.75%	3.94%	3.32%
2.00%	26.84%	18.22%	13.07%	9.85%	7.72%	6.26%	5.19%	4.39%
3.00%	37.21%	25.64%	18.63%	14.18%	11.22%	9.14%	7.63%	6.47%

🕙 Fannie Mae

Connecticut Avenue Securities, Series 2019-R05 CONFIDENTIAL PRELIMINARY TERM SHEET

Cumulative Note Write-down Amount Tables

Class 1M-1 Cumulative Write-down Amount (as % of Class 1M-1 Original Class Principal Balance)

CDR	<u>0% CPR</u>	<u>5% CPR</u>	<u>10% CPR</u>	<u>15% CPR</u>	<u>20% CPR</u>	<u>25% CPR</u>	<u>30% CPR</u>	<u>35% CPR</u>
0.00%	0.00%	0.00%	0.00%	0.00%	0.00%	0.00%	0.00%	0.00%
0.25%	0.00%	0.00%	0.00%	0.00%	0.00%	0.00%	0.00%	0.00%
0.50%	0.00%	0.00%	0.00%	0.00%	0.00%	0.00%	0.00%	0.00%
0.75%	0.00%	0.00%	0.00%	0.00%	0.00%	0.00%	0.00%	0.00%
1.00%	0.00%	0.00%	0.00%	0.00%	0.00%	0.00%	0.00%	0.00%
1.50%	43.23%	0.00%	0.00%	0.00%	0.00%	0.00%	0.00%	0.00%
2.00%	60.02%	46.48%	0.00%	0.00%	0.00%	0.00%	0.00%	0.00%
3.00%	74.95%	70.69%	61.58%	0.00%	0.00%	0.00%	0.00%	0.00%

Class 1M-2 Cumulative Write-down Amount (as % of Class 1M-2 Original Class Principal Balance)

CDR	<u>0% CPR</u>	<u>5% CPR</u>	<u>10% CPR</u>	<u>15% CPR</u>	20% CPR	<u>25% CPR</u>	<u>30% CPR</u>	<u>35% CPR</u>
0.00%	0.00%	0.00%	0.00%	0.00%	0.00%	0.00%	0.00%	0.00%
0.25%	0.00%	0.00%	0.00%	0.00%	0.00%	0.00%	0.00%	0.00%
0.50%	26.92%	0.37%	0.00%	0.00%	0.00%	0.00%	0.00%	0.00%
0.75%	63.98%	25.27%	2.48%	0.00%	0.00%	0.00%	0.00%	0.00%
1.00%	99.51%	49.33%	19.70%	1.39%	0.00%	0.00%	0.00%	0.00%
1.50%	100.00%	95.05%	52.75%	26.45%	9.26%	0.00%	0.00%	0.00%
2.00%	100.00%	100.00%	84.08%	50.47%	28.37%	13.08%	2.01%	0.00%
3.00%	100.00%	100.00%	100.00%	95.63%	64.76%	43.16%	27.36%	15.35%

Class 1B-1 Cumulative Write-down Amount (as % of Class 1B-1 Original Class Principal Balance)

CDR	<u>0% CPR</u>	<u>5% CPR</u>	<u>10% CPR</u>	<u>15% CPR</u>	<u>20% CPR</u>	<u>25% CPR</u>	<u>30% CPR</u>	<u>35% CPR</u>
0.00%	0.00%	0.00%	0.00%	0.00%	0.00%	0.00%	0.00%	0.00%
0.25%	71.81%	39.04%	19.86%	8.14%	0.60%	0.00%	0.00%	0.00%
0.50%	100.00%	100.00%	63.50%	40.56%	25.76%	15.70%	8.52%	3.17%
0.75%	100.00%	100.00%	100.00%	72.29%	50.49%	35.63%	25.01%	17.07%
1.00%	100.00%	100.00%	100.00%	100.00%	74.80%	55.30%	41.31%	30.85%
1.50%	100.00%	100.00%	100.00%	100.00%	100.00%	93.85%	73.40%	58.04%
2.00%	100.00%	100.00%	100.00%	100.00%	100.00%	100.00%	100.00%	84.77%
3.00%	100.00%	100.00%	100.00%	100.00%	100.00%	100.00%	100.00%	100.00%

🖄 Fannie Mae

Connecticut Avenue Securities, Series 2019-R05 CONFIDENTIAL PRELIMINARY TERM SHEET

Classes Yield Tables

Class 1M-1 Pre-Tax Yield to Maturity (Price = 100.00000%)

CDR	<u>0% CPR</u>	<u>5% CPR</u>	<u>10% CPR</u>	<u>15% CPR</u>	20% CPR	<u>25% CPR</u>	<u>30% CPR</u>	<u>35% CPR</u>
0.00%	3.03%	3.03%	3.04%	3.04%	3.04%	3.04%	3.04%	3.04%
0.25%	3.03%	3.03%	3.03%	3.04%	3.04%	3.04%	3.04%	3.04%
0.50%	3.03%	3.03%	3.03%	3.04%	3.04%	3.04%	3.04%	3.04%
0.75%	3.03%	3.03%	3.03%	3.04%	3.04%	3.04%	3.04%	3.04%
1.00%	3.03%	3.03%	3.03%	3.04%	3.04%	3.04%	3.04%	3.04%
1.50%	(3.57)%	3.03%	3.03%	3.03%	3.04%	3.04%	3.04%	3.04%
2.00%	(10.92)%	(3.72)%	3.03%	3.03%	3.04%	3.04%	3.04%	3.04%
3.00%	(27.07)%	(19.17)%	(9.19)%	3.03%	3.03%	3.04%	3.04%	3.04%

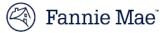
Class 1M-2 Pre-Tax Yield to Maturity (Price = 100.00000%)

CDR	<u>0% CPR</u>	<u>5% CPR</u>	<u>10% CPR</u>	<u>15% CPR</u>	<u>20% CPR</u>	<u>25% CPR</u>	<u>30% CPR</u>	<u>35% CPR</u>
0.00%	4.41%	4.41%	4.41%	4.41%	4.41%	4.41%	4.41%	4.41%
0.25%	4.41%	4.41%	4.41%	4.41%	4.41%	4.41%	4.41%	4.41%
0.50%	3.18%	4.39%	4.41%	4.41%	4.41%	4.41%	4.41%	4.41%
0.75%	0.26%	3.07%	4.26%	4.41%	4.41%	4.41%	4.41%	4.41%
1.00%	(7.88)%	1.30%	2.94%	4.30%	4.41%	4.41%	4.41%	4.41%
1.50%	(20.88)%	(7.22)%	(0.33)%	1.45%	3.19%	4.41%	4.41%	4.41%
2.00%	(33.99)%	(23.74)%	(4.75)%	(1.88)%	0.06%	2.04%	4.02%	4.41%
3.00%	(59.75)%	(50.47)%	(38.45)%	(11.26)%	(6.84)%	(4.59)%	(2.33)%	0.03%

Class 1B-1 Pre-Tax Yield to Maturity (Price = 100.00000%)

CDR	<u>0% CPR</u>	<u>5% CPR</u>	<u>10% CPR</u>	<u>15% CPR</u>	<u>20% CPR</u>	<u>25% CPR</u>	<u>30% CPR</u>	<u>35% CPR</u>
0.00%	6.76%	6.76%	6.76%	6.76%	6.76%	6.76%	6.76%	6.76%
0.25%	1.82%	4.55%	5.66%	6.28%	6.73%	6.76%	6.76%	6.76%
0.50%	(17.04)%	(7.90)%	1.51%	3.28%	4.21%	4.97%	5.66%	6.32%
0.75%	(35.87)%	(27.00)%	(14.79)%	(0.97)%	0.98%	2.10%	2.99%	3.82%
1.00%	(54.49)%	(46.06)%	(35.54)%	(19.42)%	(3.16)%	(1.19)%	0.04%	1.05%
1.50%	(88.28)%	(81.24)%	(72.79)%	(62.24)%	(47.73)%	(11.66)%	(7.09)%	(5.18)%
2.00%	*	*	*	(95.93)%	(85.96)%	(72.45)%	(49.27)%	(13.46)%
3.00%	*	*	*	*	*	*	*	*

*Indicates a yield less than (99.99)%.



Weighted Average Life Tables

Class 1M-1 Weighted Average Life to Maturity (in Years)

CDR	<u>0% CPR</u>	<u>5% CPR</u>	<u>10% CPR</u>	<u>15% CPR</u>	20% CPR	<u>25% CPR</u>	<u>30% CPR</u>	<u>35% CPR</u>
0.00%	6.03	2.75	1.61	1.11	0.81	0.71	0.56	0.51
0.25%	6.33	3.30	1.75	1.17	0.89	0.71	0.56	0.51
0.50%	6.71	4.05	1.94	1.26	0.92	0.71	0.57	0.51
0.75%	7.25	5.22	2.19	1.35	0.96	0.74	0.60	0.51
1.00%	8.30	7.04	2.50	1.45	1.02	0.77	0.62	0.52
1.50%	8.31	9.42	3.57	1.76	1.15	0.84	0.67	0.55
2.00%	7.04	8.88	6.41	2.23	1.32	0.93	0.72	0.58
3.00%	5.15	6.08	8.00	5.46	1.94	1.19	0.84	0.65

Class 1M-2 Weighted Average Life to Maturity (in Years)

CDR	<u>0% CPR</u>	<u>5% CPR</u>	<u>10% CPR</u>	<u>15% CPR</u>	<u>20% CPR</u>	25% CPR	<u>30% CPR</u>	<u>35% CPR</u>
0.00%	17.67	10.21	6.15	4.26	3.17	2.58	2.08	1.78
0.25%	18.39	12.74	7.14	4.72	3.46	2.69	2.18	1.81
0.50%	17.81	15.27	8.63	5.33	3.77	2.88	2.30	1.89
0.75%	15.15	15.93	10.73	6.21	4.17	3.10	2.43	1.98
1.00%	11.86	15.15	11.38	7.70	4.71	3.37	2.59	2.08
1.50%	7.39	10.33	11.16	8.42	6.25	4.24	3.02	2.33
2.00%	5.40	6.61	9.76	8.31	6.48	5.05	3.86	2.71
3.00%	3.52	3.95	4.66	6.71	6.23	5.14	4.23	3.49

Class 1B-1 Weighted Average Life to Maturity (in Years)

CDR	<u>0% CPR</u>	<u>5% CPR</u>	<u>10% CPR</u>	<u>15% CPR</u>	<u>20% CPR</u>	<u>25% CPR</u>	<u>30% CPR</u>	<u>35% CPR</u>
0.00%	19.97	19.46	14.95	10.79	8.18	6.56	5.35	4.52
0.25%	13.72	16.32	16.18	13.18	10.31	7.74	6.10	4.99
0.50%	6.52	8.72	12.15	11.70	9.89	8.23	6.87	5.78
0.75%	4.23	4.92	6.42	9.26	8.79	7.66	6.58	5.66
1.00%	3.13	3.48	4.03	5.27	7.27	6.90	6.14	5.40
1.50%	2.06	2.20	2.38	2.64	3.08	4.49	4.94	4.69
2.00%	1.54	1.61	1.70	1.82	1.97	2.21	2.69	3.64
3.00%	1.02	1.05	1.08	1.13	1.18	1.24	1.32	1.43



Reference Pool Summary

Statistics for the Reference Obligations listed below are based on statistical Cut-off Date information as of May 31, 2019.

Re	ference Pool Summar	·У		
	Aggregate	<u>Weighted</u> <u>Average</u>	Minimum	<u>Maximum</u>
Number of Reference Obligations	98,085	-	-	-
Aggregate Original Principal Balance	\$24,028,673,000	\$244,978 (1)	\$16,000	\$1,330,000
Aggregate Unpaid Principal Balance	\$23,759,765,958	\$242,236 (1)	\$5,106	\$1,288,642
Gross Mortgage Rate	-	5.069%	3.625%	6.875%
Remaining Term to Stated Maturity	-	356 Months	247 Months	359 Months
Original Term	-	360 Months	252 Months	360 Months
Loan Age	-	4 Months	1 Month	20 Months
Original Loan-to-Value Ratio	-	75.58%	61.00%	80.00%
Original Combined Loan-to-Value Ratio	-	76.06%	61.00%	97.00%
Debt-to-Income Ratio	-	38%	0% ⁽²⁾	50%
Credit Score	-	741	620	832
% Refinance	41.39%			
% Owner Occupied	85.36%			
% SFR/PUD	89.30%			
Top Five Geographic Concentration of Mortgag	e Loans (States)			
СА	17.53%			
ТХ	8.37%			
FL	7.24%			
NY	4.91%			
СО	4.22%			

(1) Average.

(2) Indicates a number that is greater than 0.00% but less than 0.50%.



	Pro	oduct Type of the	Mortgage I	oans			
Product Type	Number of Mortgage Loans	Unpaid Principal Balance (\$) ⁽¹⁾	Unpaid Principal Balance $(\%)^{(1)}$	W.A. Mortgage Rate (%)	W.A. Original Credit Score	W.A. Original LTV Ratio (%)	W.A. Original CLTV Ratio (%)
Fixed Rate	98,085	23,759,765,958	, í	5.069	741	75.58	76.06
Total:	98,085	23,759,765,958	100.00	5.069	741	75.58	76.06

	Unpaid Princip	al Balances as of	the Origina	tion Date		1	
Range of Unpaid Principal Balance (\$)	Number of Mortgage Loans	Unpaid Principal Balance (\$) ⁽¹⁾	Unpaid Principal Balance (%) ⁽¹⁾	W.A. Mortgage Rate (%)	W.A. Original Credit Score	W.A. Original LTV Ratio (%)	W.A. Original CLTV Ratio (%)
0.01 - 25,000.00	40	855,353	*	5.742	748	76.49	77.02
25,000.01 - 50,000.00	1,043	43,666,594	0.18	5.673	737	75.93	76.05
50,000.01 - 75,000.00	3,246	206,877,225	0.87	5.538	736	75.47	75.73
75,000.01 - 100,000.00	5,472	488,519,771	2.06	5.377	736	74.68	74.88
100,000.01 - 125,000.00	7,249	815,381,721	3.43	5.300	735	74.97	75.18
125,000.01 - 150,000.00	7,900	1,083,555,172	4.56	5.230	736	75.26	75.47
150,000.01 - 200,000.00	17,375	3,034,563,265	12.77	5.160	737	75.20	75.37
200,000.01 - 250,000.00	15,211	3,390,510,268	14.27	5.071	740	75.67	75.83
250,000.01 - 300,000.00	12,519	3,404,218,074	14.33	5.030	742	76.00	76.19
300,000.01 - 350,000.00	8,767	2,814,719,820	11.85	5.006	743	76.15	76.35
350,000.01 - 400,000.00	6,893	2,559,548,667	10.77	4.981	745	76.09	76.35
400,000.01 - 450,000.00	5,439	2,293,489,069	9.65	4.989	744	76.01	76.83
450,000.01 - 500,000.00	3,741	1,728,434,618	7.27	4.976	742	74.33	76.55
500,000.01 - 550,000.00	1,028	535,418,740	2.25	5.041	745	75.78	76.39
550,000.01 - 600,000.00	828	472,124,981	1.99	5.032	742	75.27	75.82
600,000.01 - 650,000.00	570	353,585,912	1.49	5.033	742	75.09	76.10
550,000.01 - 700,000.00	530	354,525,878	1.49	5.093	737	74.23	76.95
700,000.01 - 750,000.00	161	114,841,252	0.48	4.947	742	73.10	77.21
750,000.01 - 800,000.00	19	14,818,854	0.06	5.250	740	75.28	75.98
800,000.01 - 850,000.00	13	10,732,188	0.05	5.380	753	71.23	72.16
850,000.01 - 900,000.00	18	15,680,437	0.07	5.267	760	72.35	72.35
900,000.01 or greater	23	23,698,101	0.10	5.423	753	72.04	72.04
Fotal:	98,085	23,759,765,958	100.00	5.069	741	75.58	76.06
Average (\$)	244,978.06						

*Indicates a number that is greater than 0.000% but less than 0.005%.

⁽¹⁾ Amounts may not add up to the totals shown due to rounding.



	Unpaid Princ	ipal Balances as	of the Cut-	off Date			
Range of Unpaid Principal Balance (\$)	Number of Mortgage Loans	Unpaid Principal Balance (\$) ⁽¹⁾	Unpaid Principal Balance (%) ⁽¹⁾	W.A. Mortgage Rate (%)	W.A. Original Credit Score	W.A. Original LTV Ratio (%)	W.A. Original CLTV Ratio (%)
0.01 - 25,000.00	88	1,591,246	0.01	5.522	764	76.07	76.36
25,000.01 - 50,000.00	1,105	45,976,265	0.19	5.640	740	75.96	76.07
50,000.01 - 75,000.00	3,366	214,744,401	0.90	5.526	737	75.51	75.77
75,000.01 - 100,000.00	5,584	499,695,431	2.10	5.369	737	74.72	74.92
100,000.01 - 125,000.00	7,356	831,404,185	3.50	5.295	735	75.00	75.21
125,000.01 - 150,000.00	7,951	1,096,539,114	4.62	5.227	736	75.21	75.41
150,000.01 - 200,000.00	17,459	3,066,546,087	12.91	5.157	738	75.22	75.39
200,000.01 - 250,000.00	15,222	3,418,235,682	14.39	5.069	741	75.70	75.86
250,000.01 - 300,000.00	12,348	3,387,853,072	14.26	5.030	742	75.99	76.18
300,000.01 - 350,000.00	8,764	2,841,594,175	11.96	5.004	743	76.19	76.39
350,000.01 - 400,000.00	6,735	2,522,244,767	10.62	4.984	744	76.04	76.31
400,000.01 - 450,000.00	5,822	2,487,679,515	10.47	4.983	744	75.75	76.79
450,000.01 - 500,000.00	3,163	1,480,596,081	6.23	4.988	741	74.47	76.55
500,000.01 - 550,000.00	1,027	538,677,830	2.27	5.040	744	75.80	76.38
550,000.01 - 600,000.00	796	457,256,341	1.92	5.033	742	75.20	75.81
600,000.01 - 650,000.00	564	352,603,148	1.48	5.044	741	75.23	76.23
650,000.01 - 700,000.00	510	342,194,980	1.44	5.087	737	74.13	76.92
700,000.01 - 750,000.00	153	110,153,768	0.46	4.940	741	73.03	77.25
750,000.01 - 800,000.00	18	14,069,144	0.06	5.270	737	75.57	76.30
800,000.01 - 850,000.00	15	12,429,674	0.05	5.388	754	71.75	72.55
850,000.01 - 900,000.00	17	14,853,361	0.06	5.254	761	71.45	71.45
900,000.01 or greater	22	22,827,691	0.10	5.425	751	72.42	72.42
Total:	98,085	23,759,765,958	100.00	5.069	741	75.58	76.06
Average (\$)	242,236.49						

⁽¹⁾ Amounts may not add up to the totals shown due to rounding.



Fannie Mae[®]

Connecticut Avenue Securities, Series 2019-R05 CONFIDENTIAL PRELIMINARY TERM SHEET

Gr	oss Mortgage Rates of t	he Mortgage Loa	ens as of the	e Cut-off D	ate		
Range of Gross Mortgage Rates (%)	Number of Mortgage Loans	Unpaid Principal Balance (\$) ⁽¹⁾	Unpaid Principal Balance (%) ⁽¹⁾	W.A. Mortgage Rate (%)	W.A. Original	W.A. Original LTV Ratio (%)	W.A. Original CLTV Ratio (%)
3.501 - 3.750	17	4,111,338	0.02	3.731	766	74.92	75.99
3.751 - 4.000	170	48,478,060	0.20	3.967	766	74.89	76.12
4.001 - 4.250	1,545	466,980,475	1.97	4.227	765	74.97	75.16
4.251 - 4.500	6,356	1,774,359,942	7.47	4.454	763	75.29	75.47
4.501 - 4.750	16,323	4,404,293,420	18.54	4.701	759	75.46	75.76
4.751 - 5.000	26,545	6,870,232,399	28.92	4.918	752	75.63	76.08
5.001 - 5.250	17,031	4,150,491,482	17.47	5.191	739	75.76	76.47
5.251 - 5.500	11,125	2,458,915,994	10.35	5.430	718	75.43	76.16
5.501 - 5.750	9,135	1,842,592,196	7.76	5.692	707	75.55	76.22
5.751 - 6.000	6,242	1,136,090,103	4.78	5.914	699	75.74	76.17
6.001 - 6.250	2,638	456,207,066	1.92	6.171	696	76.33	76.73
6.251 - 6.500	778	120,750,703	0.51	6.409	689	76.49	76.72
6.501 - 6.750	169	24,838,710	0.10	6.635	666	76.88	76.90
6.751 - 7.000	11	1,424,068	0.01	6.875	659	77.97	77.97
Total:	98,085	23,759,765,958	100.00	5.069	741	75.58	76.06
Weighted Average (%)	5.069						



Seasoi	ing of the M	ortgage Loans a	s of the Cu	t-off Date			
Seasoning (months)	Number of Mortgage Loans	Unpaid Principal Balance (\$) ⁽¹⁾	Unpaid Principal Balance (%) ⁽¹⁾	W.A. Mortgage Rate (%)	W.A. Original Credit Score	W.A. Original LTV Ratio (%)	W.A. Original CLTV Ratio (%)
1	2,578	584,406,478	2.46	4.814	743	75.58	75.99
2	13,895	3,338,472,113	14.05	4.868	739	75.25	75.65
3	19,644	4,742,011,309	19.96	5.010	740	75.44	75.84
4	27,261	6,624,606,990	27.88	5.179	742	75.62	76.16
5	22,712	5,476,621,605	23.05	5.175	741	75.76	76.27
б	9,209	2,293,684,193	9.65	5.023	742	75.81	76.34
7	1,686	404,111,307	1.70	4.964	740	75.51	76.01
8	637	161,908,235	0.68	4.962	742	75.24	76.18
9	158	52,022,136	0.22	4.876	750	75.66	77.22
10	123	33,430,562	0.14	4.878	755	76.60	77.12
11	97	26,744,883	0.11	4.722	756	75.19	75.52
12	49	12,797,527	0.05	4.543	752	77.30	78.39
13	24	5,441,683	0.02	4.629	740	75.10	75.87
14	10	3,186,696	0.01	4.528	730	73.80	73.80
16	1	106,224	*	3.990	818	80.00	80.00
20	1	214,018	*	4.375	716	79.00	79.00
Total:	98,085	23,759,765,958	100.00	5.069	741	75.58	76.06
Weighted Average (months)	3.98						

*Indicates a number that is greater than 0.000% but less than 0.005%.

⁽¹⁾ Amounts may not add up to the totals shown due to rounding. *This is a Confidential Preliminary Term Sheet. All terms and statements are subject to change.*

) Fannie Mae^{*}

Connecticut Avenue Securities, Series 2019-R05 CONFIDENTIAL PRELIMINARY TERM SHEET

Original Loan-to-Value Ratio of the Mortgage Loans at Origination										
Range of Original LTV (%)	Number of Mortgage Loans	Unpaid Principal Balance (\$) ⁽¹⁾	(4)	W.A. Mortgage Rate (%)		W.A. Original LTV Ratio (%)	W.A. Original CLTV Ratio (%)			
60.01 - 65.00	7,514	1,768,047,352	7.44	4.987	738	63.41	64.48			
65.01 - 70.00	14,544	3,550,261,546	14.94	5.060	730	68.65	69.49			
70.01 - 75.00	22,677	5,254,923,369	22.12	5.148	742	74.10	74.69			
75.01 - 80.00	53,350	13,186,533,691	55.50	5.051	744	79.66	79.93			
Total:	98,085	23,759,765,958	100.00	5.069	741	75.58	76.06			
Weighted Average (%)	75.58									

Combined	Loan-to-Value	Ratio of the Mor	tgage Loar	ıs at Origiı	nation		
Range of Combined LTV (%)	Number of Mortgage Loans	Unpaid Principal Balance (\$) ⁽¹⁾	Unpaid Principal Balance (%) ⁽¹⁾	W.A. Mortgage Rate (%)	0	W.A. Original LTV Ratio (%)	W.A. Original CLTV Ratio (%)
60.01 - 65.00	7,249	1,671,537,912	7.04	4.984	738	63.42	63.42
65.01 - 70.00	14,097	3,388,059,805	14.26	5.055	731	68.64	68.66
70.01 - 75.00	22,118	5,051,096,611	21.26	5.148	742	74.07	74.10
75.01 - 80.00	52,670	12,986,893,372	54.66	5.047	744	79.57	79.66
80.01 - 85.00	264	80,256,627	0.34	5.137	732	72.97	83.98
85.01 - 90.00	1,110	400,985,953	1.69	5.182	738	74.70	89.57
90.01 - 95.00	536	173,640,870	0.73	5.244	737	76.12	94.59
95.01 - 97.00	41	7,294,807	0.03	5.106	732	78.69	96.75
Total:	98,085	23,759,765,958	100.00	5.069	741	75.58	76.06
Weighted Average (%)	76.06						

⁽¹⁾ Amounts may not add up to the totals shown due to rounding. *This is a Confidential Preliminary Term Sheet. All terms and statements are subject to change.*



Crea	lit Scores of t	the Mortgage Lo	ans at Orig	gination			
Credit Scores at Origination	Number of Mortgage Loans	Unpaid Principal Balance (\$) ⁽¹⁾		W.A. Mortgage Rate (%)	W.A. Original Credit Score	W.A. Original LTV Ratio (%)	W.A. Original CLTV Ratio (%)
620	130	27,802,406	0.12	5.625	620	74.79	75.03
621 - 640	3,015	653,312,221	2.75	5.615	631	74.38	74.66
641 - 660	4,274	934,301,247	3.93	5.526	651	74.42	74.72
661 - 680	6,209	1,406,313,814	5.92	5.434	671	74.68	75.03
681 - 700	9,007	2,149,905,229	9.05	5.262	691	75.10	75.71
701 - 720	10,889	2,659,359,405	11.19	5.149	710	75.63	76.37
721 - 740	11,489	2,825,269,675	11.89	5.039	730	75.64	76.31
741 - 760	13,092	3,252,585,877	13.69	4.964	751	75.84	76.47
761 - 780	14,851	3,726,224,921	15.68	4.932	771	75.84	76.29
781 - 800	16,234	4,062,098,322	17.10	4.904	790	75.94	76.25
801 - 820	8,769	2,035,081,048	8.57	4.909	807	75.83	76.08
821 - 840	126	27,511,792	0.12	5.005	823	75.20	75.28
Total:	98,085	23,759,765,958	100.00	5.069	741	75.58	76.06
Weighted Average	741						

Debt-to-I	ncome Ratio	of the Mortgage	Loans at	Origination	n*		
Range of Debt-to-Income Ratios (%)	Number of Mortgage Loans	Unpaid Principal Balance (\$) ⁽¹⁾	Unpaid Principal Balance (%) ⁽¹⁾	W.A. Mortgage Rate (%)	W.A. Original Credit Score	W.A. Original LTV Ratio (%)	W.A. Original CLTV Ratio (%)
0 - 20	5,650	1,214,708,693	5.11	4.975	764	75.66	75.80
21 - 25	7,444	1,702,339,887	7.16	4.956	759	75.83	76.11
26 - 30	10,884	2,516,568,271	10.59	4.994	752	75.81	76.17
31 - 35	13,667	3,228,274,520	13.59	5.030	746	75.76	76.23
36 - 40	16,808	4,045,708,746	17.03	5.077	741	75.62	76.26
41 - 45	20,771	5,137,854,938	21.62	5.116	734	75.46	76.17
46 - 50	22,861	5,914,310,902	24.89	5.129	731	75.36	75.73
Total:	98,085	23,759,765,958	100.00	5.069	741	75.58	76.06
Weighted Average (%)	38						

* Debt-to-Income Ratios are shown rounded to the nearest integer.



Occupancy	Status of the	e Mortgage Loai	is as of the	Cut-off D	ate		
Occupancy Status	Number of Mortgage Loans	Unpaid Principal Balance (\$) ⁽¹⁾	(d)	W.A. Mortgage Rate (%)	W.A. Original Credit Score	W.A. Original LTV Ratio (%)	W.A. Original CLTV Ratio (%)
Owner-Occupied	80,027	20,280,463,206	85.36	5.017	739	75.68	76.25
Investment Property	12,986	2,267,089,151	9.54	5.591	752	74.01	74.01
Second Home	5,072	1,212,213,601	5.10	4.962	761	76.70	76.86
Total:	98,085	23,759,765,958	100.00	5.069	741	75.58	76.06

	Loan Purpose of the Mortgage Loans											
Loan Purpose	Number of Mortgage Loans	Unpaid Principal Balance (\$) ⁽¹⁾	Unpaid Principal Balance (%) ⁽¹⁾	W.A. Mortgage Rate (%)	W.A. Original Credit Score	W.A. Original LTV Ratio (%)	W.A. Original CLTV Ratio (%)					
Purchase	56,864	13,925,758,420	58.61	4.989	753	76.97	77.54					
Cash-Out Refinance	30,637	7,049,760,784	29.67	5.276	721	73.66	73.70					
No Cash-Out Refinance	10,584	2,784,246,754	11.72	4.944	735	73.45	74.70					
Total:	98,085	23,759,765,958	100.00	5.069	741	75.58	76.06					

Property	Type of the	Mortgage Loans	as of the	Cut-off Dat	te		
Property Type	Number of Mortgage Loans	Unpaid Principal Balance (\$) ⁽¹⁾		W.A. Mortgage Rate (%)	W.A. Original Credit Score	W.A. Original LTV Ratio (%)	W.A. Original CLTV Ratio (%)
1-4 Family Dwelling Unit	59,073	13,961,256,023	58.76	5.096	738	75.29	75.73
PUD	27,070	7,256,891,097	30.54	5.016	745	76.16	76.77
Condo	10,326	2,248,533,743	9.46	5.079	750	75.34	75.78
Co-op	646	152,883,454	0.64	4.806	759	76.65	76.73
Manufactured Housing	970	140,201,639	0.59	5.329	734	76.73	76.76
Total:	98,085	23,759,765,958	100.00	5.069	741	75.58	76.06

⁽¹⁾ Amounts may not add up to the totals shown due to rounding. *This is a Confidential Preliminary Term Sheet. All terms and statements are subject to change.*



(Geographic C	oncentration of the I	Mortgage La	pans		I	
State or Territory	Number of Mortgage Loans	Unpaid Principal Balance (\$) ⁽¹⁾	Unpaid Principal Balance (%) ⁽¹⁾	W.A. Mortgage Rate (%)	W.A. Original Credit Score	W.A. Original LTV Ratio (%)	W.A. Original CLTV Ratio (%)
California	11,503	4,164,929,127	17.53	5.067	735	74.31	75.00
Texas	8,968	1,988,618,869	8.37	5.147	737	76.29	76.99
Florida	8,132	1,720,150,536	7.24	5.128	740	75.88	76.43
New York	3,889	1,165,564,046	4.91	5.028	741	75.27	75.42
Colorado	3,353	1,002,314,588	4.22	5.078	741	75.12	75.75
Washington	3,324	992,069,596	4.18	5.083	740	75.29	75.63
Arizona	3,400	763,459,061	3.21	5.129	743	75.86	76.17
North Carolina	3,190	689,966,051	2.90	5.000	749	76.41	76.91
New Jersey	2,498	683,746,759	2.88	5.047	741	75.93	76.23
Georgia	3,190	682,816,816	2.87	5.064	742	75.82	76.46
Illinois	3,153	642,933,390	2.71	5.060	745	76.29	76.73
Pennsylvania	3,090	621,299,516	2.61	5.021	746	76.56	77.00
Michigan	3,300	583,550,585	2.46	5.099	740	76.13	76.37
Massachusetts	1,899	579,264,046	2.40	5.059	738	74.87	75.08
Virginia	2,065	537,351,774	2.26	5.015	746	75.92	76.53
Oregon	1,796	486,691,812	2.05	5.085	745	75.01	75.35
Minnesota	2,052	454,131,265	1.91	5.016	748	76.49	77.10
Nevada	1,809	443,586,217	1.87	5.174	732	75.50	75.80
Utah	1,687	443,223,434	1.87	5.007	744	75.29	75.61
Ohio	2,672	430,055,524	1.81	5.037	748	76.62	76.91
Tennessee	1,972	405,107,093	1.71	5.093	743	75.91	76.40
Missouri	1,993	350,841,118	1.48	5.067	748	76.11	76.55
Maryland	1,342	348,891,867	1.40	5.037	740	75.65	76.40
South Carolina	1,633	328,728,306	1.38	5.032	748	75.90	76.23
Wisconsin	1,033	313,209,014	1.38	4.967	748	75.99	76.32
Indiana	1,657	276,462,181	1.16	5.117	743	76.71	76.89
Idaho	1,071	235,320,387	0.99	5.030	740	75.64	75.81
Alabama	1,071	203,499,405	0.99	5.040	740	75.93	76.30
Connecticut	926	203,499,403	0.80	4.970	730	76.32	76.63
Louisiana	920	192,102,830	0.85	5.064	740	75.61	75.94
Hawaii	351	154,394,632	0.81	4.978	736	74.19	75.12
Kentucky	831		0.63	5.075	730	76.10	76.63
Nebraska	729	151,915,506 133,934,954	0.64	4.981	742	76.26	76.72
Oklahoma	729		0.56	5.112	732	76.20	76.72
Iowa	736	130,422,667 124,332,413	0.53	4.919	743	76.30	77.48
	446	124,552,415	0.32	5.066	748	76.13	76.37
New Hampshire Kansas	559		0.43	5.062	740	76.64	76.89
	427	105,494,887			744 753		76.89 75.94
Montana		101,157,745	0.43	5.015		75.47	
Arkansas	548	95,794,129	0.40	5.023	752	76.06	76.38
New Mexico	486	94,178,306	0.40	5.165	745	75.72	76.51
Delaware	384	90,609,993	0.38	5.025	749	76.18	76.47
Mississippi	472	87,716,236	0.37	5.079	735	76.23	76.62
Rhode Island	312	72,716,890	0.31	5.113	741	75.78	75.89
District of Columbia	178	64,575,553	0.27	5.023	741	73.79	75.24
Maine	238	51,220,981	0.22	5.099	743	75.13	75.17
South Dakota	267	50,952,241	0.21	5.002	750	76.26	77.01
Wyoming	185	39,851,709	0.17	5.009	740	75.69	75.71
Alaska	150	36,264,613	0.15	5.065	744	76.03	76.03
West Virginia	215	36,230,893	0.15	5.072	736	76.43	76.60
North Dakota	154	34,838,198	0.15	4.940	750	75.70	75.98
Vermont	157	32,034,222	0.13	4.937	748	75.90	75.90
Puerto Rico	181	24,749,416	0.10	4.829	758	76.26	76.26
Virgin Islands	20	5,135,246	0.02	5.557	745	76.66	76.66
Guam	5	1,302,475	0.01	4.828	763	75.76	75.76
Total:	98,085	23,759,765,958	100.00	5.069	741	75.58	76.06



Fannie Mae[®]

Geographic Concentration of t	he Mortgage Lo	ans (Top 10 M	etropolitar	n Statistical	Areas ("N	ISA''))*	
	Number		Unpaid	-		W.A.	W.A.
	of	Unpaid	Principal		Original	Original	Original
	Mortgage	Principal		Mortgage		LTV	CLTV
Top 10 MSAs	Loans	Balance (\$) ⁽¹⁾	(%) ⁽¹⁾	Rate (%)	Score	Ratio (%)	Ratio (%)
Non-Metro	8,739	1,628,755,808	6.86	5.073	743	75.81	76.03
New York-Newark-Jersey City, NY-NJ-PA	4,779	1,568,719,598	6.60	5.026	741	75.36	75.56
Los Angeles-Long Beach-Anaheim, CA	3,165	1,350,196,434	5.68	5.047	736	74.07	74.72
Dallas-Fort Worth-Arlington, TX	3,385	789,693,992	3.32	5.152	733	76.24	76.92
Denver-Aurora-Lakewood, CO	1,913	605,295,510	2.55	5.063	740	75.03	75.65
Phoenix-Mesa-Chandler, AZ	2,562	600,356,022	2.53	5.116	742	75.98	76.30
Seattle-Tacoma-Bellevue, WA	1,670	586,902,522	2.47	5.061	740	75.13	75.50
Chicago-Naperville-Elgin, IL-IN-WI	2,609	576,984,279	2.43	5.074	744	76.11	76.54
Riverside-San Bernardino-Ontario, CA	1,887	553,968,119	2.33	5.129	727	75.15	75.70
Atlanta-Sandy Springs-Alpharetta, GA	2,352	532,863,987	2.24	5.061	742	75.82	76.56
Other	65,024	14,966,029,686	62.99	5.068	742	75.68	76.20
Total:	98,085	23,759,765,958	100.00	5.069	741	75.58	76.06

*Definitions of Metropolitan Statistical Areas (MSA) are updated periodically by the United States Office of Management and Budget. Fannie Mae seeks to update its loan level disclosure from time to time to reflect corresponding changes.



Geogra	ohic Concentration	n of the Mortgage	e Loans (T	op 10 Zip C	Codes)		
Top 10 Zip Codes	Number of Mortgage Loans	Unpaid Principal Balance (\$) ⁽¹⁾	Unpaid Principal Balance (%) ⁽¹⁾	W.A. Mortgage Rate (%)	W.A. Original Credit Score	W.A. Original LTV Ratio (%)	W.A. Original CLTV Ratio (%)
34787	91	26,910,564	0.11	4.952	751	77.12	77.66
80016	66	26,607,892	0.11	4.984	747	75.32	76.57
95747	65	24,646,466	0.10	5.005	741	75.00	75.78
85383	74	21,854,571	0.09	5.048	743	75.18	76.12
80134	60	20,929,646	0.09	4.899	738	75.66	75.66
78641	74	20,409,882	0.09	5.034	741	77.42	79.09
75035	64	19,670,135	0.08	4.984	742	76.00	76.55
80602	52	19,060,065	0.08	5.033	734	76.09	76.61
84043	65	18,808,286	0.08	4.927	750	75.06	76.05
75070	67	18,654,132	0.08	5.088	741	78.28	78.92
Other	97,407	23,542,214,319	99.08	5.070	741	75.57	76.06
Total:	98,085	23,759,765,958	100.00	5.069	741	75.58	76.06



Fannie Mae^{*}

Connecticut Avenue Securities, Series 2019-R05 CONFIDENTIAL PRELIMINARY TERM SHEET

	Original	Term to Maturity of	the Mortgage L	oans			
Original Term to Maturity (months)	Number of Mortgage Loans	Unpaid Principal Balance (\$) ⁽¹⁾	Unpaid Principal Balance (%) ⁽¹⁾	W.A. Mortgage Rate (%)	W.A. Original Credit Score	LTV	W.A. Original CLTV Ratio (%)
240 - 259	7	1,663,448	0.01	4.985	722	71.57	71.57
260 - 279	51	10,199,407	0.04	5.040	724	73.13	73.60
280 - 299	28	6,083,792	0.03	4.949	729	73.82	73.82
300 - 319	645	136,706,136	0.58	5.110	727	73.18	73.86
320 - 339	84	19,117,691	0.08	4.798	733	74.18	74.45
340 - 359	53	11,503,443	0.05	5.028	728	74.98	75.38
360	97,217	23,574,492,041	99.22	5.069	741	75.59	76.08
Total:	98,085	23,759,765,958	100.00	5.069	741	75.58	76.06
Weighted Average (months)	360						

Rema	Remaining Term to Maturity of the Mortgage Loans as of the Cut-off Date												
Remaining Term to Maturity (months)	Number of Mortgage Loans	Unpaid Principal Balance (\$) ⁽¹⁾	Unpaid Principal Balance (%) ⁽¹⁾	W.A. Mortgage Rate (%)	W.A. Original Credit Score	W.A. Original LTV Ratio (%)	W.A. Original CLTV Ratio (%)						
241 - 250	6	1,040,281	*	5.200	726	70.71	70.71						
251 - 260	12	3,179,740	0.01	5.017	722	72.96	72.96						
261 - 270	11	1,787,855	0.01	4.911	742	68.72	68.72						
271 - 280	30	6,127,362	0.03	5.044	717	74.79	75.58						
281 - 290	30	6,553,051	0.03	4.917	732	73.32	73.32						
291 - 300	609	128,794,326	0.54	5.113	727	73.08	73.79						
301 - 357	81,127	19,736,656,354	83.07	5.110	742	75.65	76.15						
358 or greater	16,260	3,875,626,989	16.31	4.861	740	75.31	75.72						
Total:	98,085	23,759,765,958	100.00	5.069	741	75.58	76.06						
Weighted Average (months)	356												

*Indicates a number that is greater than 0.000% but less than 0.005%.



Fannie Mae[°]

	Seller of the Mortgage Loans										
Seller	Number of Mortgage Loans	Unpaid Principal Balance (\$) ⁽¹⁾	Unpaid Principal Balance (%) ⁽¹⁾	W.A. Mortgage Rate (%)	W.A. Original Credit Score	W.A. Original LTV Ratio (%)	W.A. Original CLTV Ratio (%)				
Wells Fargo Bank, N.A.	22,488	5,704,476,032	24.01	5.070	743	76.13	76.62				
Quicken Loans Inc.	12,834	3,094,144,339	13.02	5.057	727	74.17	74.38				
JPMorgan Chase Bank, NA	4,419	1,161,362,870	4.89	4.865	753	75.63	75.76				
United Shore Financial Services, LLC	4,255	1,122,976,575	4.73	4.879	749	75.26	75.62				
Flagstar Bank, FSB	1,720	462,296,138	1.95	5.124	740	75.26	76.29				
AmeriHome Mortgage Company, LLC	1,838	417,133,107	1.76	5.143	756	75.56	76.02				
Movement Mortgage, LLC	1,824	413,952,365	1.74	5.048	748	76.50	77.12				
Fairway Independent Mortgage Corporation	1,509	411,498,599	1.73	5.241	744	76.11	77.06				
Nationstar Mortgage, LLC	1,821	409,069,387	1.72	5.303	715	73.92	74.14				
Freedom Mortgage Corp.	1,407	401,082,167	1.69	5.038	742	75.80	76.42				
Other	43,970	10,161,774,379	42.77	5.097	742	75.74	76.32				
Total:	98,085	23,759,765,958	100.00	5.069	741	75.58	76.06				

Service	ers of the M	ortgage Loans as	of the Cu	t-off Date			
Servicer	Number of Mortgage Loans	Unpaid Principal Balance (\$) ⁽¹⁾	Unpaid Principal Balance (%) ⁽¹⁾	W.A. Mortgage Rate (%)	W.A. Original Credit Score	W.A. Original LTV Ratio (%)	W.A. Original CLTV Ratio (%)
Wells Fargo Bank, N.A.	22,488	5,704,476,032	24.01	5.070	743	76.13	76.62
Quicken Loans Inc.	12,834	3,094,144,339	13.02	5.057	727	74.17	74.38
JPMorgan Chase Bank, NA	4,419	1,161,362,870	4.89	4.865	753	75.63	75.76
United Shore Financial Services, LLC	4,255	1,122,976,575	4.73	4.879	749	75.26	75.62
Freedom Mortgage Corp.	2,610	769,955,732	3.24	4.995	748	75.99	76.68
Matrix Financial Services Corporation	2,977	717,111,931	3.02	5.137	744	76.17	76.86
New Residential Mortgage LLC	2,444	664,876,826	2.80	5.289	734	75.47	76.34
AmeriHome Mortgage Company, LLC	1,838	417,133,107	1.76	5.143	756	75.56	76.02
Citizens Bank, National Association	1,621	409,599,222	1.72	4.998	747	75.82	76.21
Flagstar Bank, FSB	1,524	409,029,246	1.72	5.103	742	75.32	76.37
Other	41,075	9,289,100,078	39.10	5.105	741	75.67	76.22
Total:	98,085	23,759,765,958	100.00	5.069	741	75.58	76.06



Fannie Mae[°]

Origination Channel of the Mortgage Loans										
Origination Channel	Number of Mortgage Loans	Unpaid Principal Balance (\$) ⁽¹⁾	Unpaid Principal Balance (%) ⁽¹⁾	W.A. Mortgage Rate (%)	W.A. Original Credit Score	W.A. Original LTV Ratio (%)	W.A. Original CLTV Ratio (%)			
Retail	56,610	12,924,866,472	54.40	5.079	740	75.37	75.68			
Correspondent	32,153	8,112,490,076	34.14	5.082	743	76.04	76.78			
Broker	9,322	2,722,409,409	11.46	4.984	742	75.18	75.74			
Total:	98,085	23,759,765,958	100.00	5.069	741	75.58	76.06			

Mortgage Loans with Subordinate Financing at Origination										
Mortgage Loans with Subordinate Financing at Origination	Number of Mortgage Loans	Unpaid Principal Balance (\$) ⁽¹⁾		W.A. Mortgage Rate (%)	W.A. Original Credit Score	W.A. Original LTV Ratio (%)	W.A. Original CLTV Ratio (%)			
No	95,694	22,940,507,893	96.55	5.066	741	75.64	75.64			
Yes	2,391	819,258,064	3.45	5.155	736	73.68	87.82			
Total:	98,085	23,759,765,958	100.00	5.069	741	75.58	76.06			



	First Payme	nt Date of the Ma	ortgage Lod	ins			
First Payment Date	Number of Mortgage Loans	Unpaid Principal Balance (\$) ⁽¹⁾	Unpaid Principal Balance (%) ⁽¹⁾	W.A. Mortgage Rate (%)	W.A. Original Credit Score	W.A. Original LTV Ratio (%)	W.A. Original CLTV Ratio (%)
October 2017	1	214,018	*	4.375	716	79.00	79.00
February 2018	1	106,224	*	3.990	818	80.00	80.00
April 2018	10	3,186,696	0.01	4.528	730	73.80	73.80
May 2018	24	5,441,683	0.02	4.629	740	75.10	75.87
June 2018	49	12,797,527	0.05	4.543	752	77.30	78.39
July 2018	97	26,744,883	0.11	4.722	756	75.19	75.52
August 2018	123	33,430,562	0.14	4.878	755	76.60	77.12
September 2018	158	52,022,136	0.22	4.876	750	75.66	77.22
October 2018	637	161,908,235	0.68	4.962	742	75.24	76.18
November 2018	1,686	404,111,307	1.70	4.964	740	75.51	76.01
December 2018	9,209	2,293,684,193	9.65	5.023	742	75.81	76.34
January 2019	22,712	5,476,621,605	23.05	5.175	741	75.76	76.27
February 2019	27,261	6,624,606,990	27.88	5.179	742	75.62	76.16
March 2019	19,644	4,742,011,309	19.96	5.010	740	75.44	75.84
April 2019	13,895	3,338,472,113	14.05	4.868	739	75.25	75.65
May 2019	2,578	584,406,478	2.46	4.814	743	75.58	75.99
Total: *Indicates a number that is creater than 0 000	98,085	23,759,765,958	100.00	5.069	741	75.58	76.06

*Indicates a number that is greater than 0.000% but less than 0.005%.

⁽¹⁾ Amounts may not add up to the totals shown due to rounding. *This is a Confidential Preliminary Term Sheet. All terms and statements are subject to change.*



Fannie Mae^{*}

Connecticut Avenue Securities, Series 2019-R05 CONFIDENTIAL PRELIMINARY TERM SHEET

	Mat	turity Date of the M	ortgage Lo	ans			
Maturity Date (year)	Number of Mortgage Loans	Unpaid Principal Balance (\$) ⁽¹⁾	Unpaid Principal Balance (%) ⁽¹⁾	W.A. Mortgage Rate (%)	W.A. Origina l Credit Score	W.A. Original LTV Ratio (%)	W.A. Original CLTV Ratio (%)
2039	3	494,638	*	5.772	721	71.67	71.67
2040	12	3,054,688	0.01	4.996	715	72.63	72.63
2041	18	3,144,266	0.01	5.028	736	70.57	70.57
2042	33	7,128,107	0.03	5.031	724	74.05	74.73
2043	208	43,928,957	0.18	5.137	729	72.83	73.60
2044	435	92,045,191	0.39	5.097	727	73.32	73.96
2045	30	6,385,273	0.03	4.943	727	73.98	73.98
2046	55	13,236,247	0.06	4.720	733	74.54	74.87
2047	38	7,825,887	0.03	5.048	726	73.46	73.56
2048	34,482	8,423,180,370	35.45	5.113	742	75.77	76.30
2049	62,771	15,159,342,334	63.80	5.045	741	75.50	75.96
Total:	98,085	23,759,765,958	100.00	5.069	741	75.58	76.06

*Indicates a number that is greater than 0.000% but less than 0.005%.

⁽¹⁾ Amounts may not add up to the totals shown due to rounding. *This is a Confidential Preliminary Term Sheet. All terms and statements are subject to change.*



First Time Homebuyer										
First Time Homebuyer	Number of Mortgage Loans	Unpaid Principal Balance (\$) ⁽¹⁾	Unpaid Principal Balance (%) ⁽¹⁾	W.A. Mortgage Rate (%)	W.A. Original Credit Score	W.A. Original LTV Ratio (%)	W.A. Original CLTV Ratio (%)			
No	80,406	19,408,701,617	81.69	5.101	741	75.13	75.58			
Yes	17,679	4,351,064,341	18.31	4.926	744	77.55	78.24			
Total:	98,085	23,759,765,958	100.00	5.069	741	75.58	76.06			

Number of Borrowers										
Number of Borrowers	Number of Mortgage Loans	Unpaid Principal Balance (\$) ⁽¹⁾	Unpaid Principal Balance (%) ⁽¹⁾	W.A. Mortgage Rate (%)		W.A. Original LTV Ratio (%)	W.A. Original CLTV Ratio (%)			
1	54,469	12,200,819,734	51.35	5.084	742	75.47	75.89			
2 or More	43,616	11,558,946,223	48.65	5.053	740	75.69	76.25			
Total:	98,085	23,759,765,958	100.00	5.069	741	75.58	76.06			

	Number of Units										
Number of Units	Number of Mortgage Loans	Unpaid Principal Balance (\$) ⁽¹⁾	Unpaid Principal Balance (%) ⁽¹⁾	W.A. Mortgage Rate (%)	W.A. Original Credit Score	W.A. Original LTV Ratio (%)	W.A. Original CLTV Ratio (%)				
1	94,944	22,944,253,026	96.57	5.055	741	75.66	76.16				
2	2,171	508,706,945	2.14	5.402	744	73.87	74.00				
3	480	148,861,907	0.63	5.559	742	72.08	72.08				
4	490	157,944,080	0.66	5.570	752	72.53	72.53				
Total:	98,085	23,759,765,958	100.00	5.069	741	75.58	76.06				



Mortgage Insurance Coverage										
Mortgage Insurance Coverage	Number of Mortgage Loans	Unpaid Principal Balance (\$) ⁽¹⁾		W.A. Mortgage Rate (%)	W.A. Original Credit Score	W.A. Original LTV Ratio (%)	W.A. Original CLTV Ratio (%)			
None		23,759,765,958	· /	5.069	741	75.58	76.06			
Total:	98,085	23,759,765,958	100.00	5.069	741	75.58	76.06			

Delinquency Status of the Mortgage Loans as of the Cut-off Date							
Delinquency Status	Number of Mortgage Loans	Unpaid Principal Balance (\$) ⁽¹⁾	Unpaid Principal Balance (%) ⁽¹⁾	W.A. Mortgage Rate (%)		W.A. Original LTV Ratio (%)	W.A. Original CLTV Ratio (%)
Current		23,759,765,958		5.069	741	75.58	76.06
Total:	98,085	23,759,765,958	100.00	5.069	741	75.58	76.06

Historical Delinquency of the Mortgage Loans Since Acquisition as of the Cut-off Date							
						W.A. Original CLTV	
Delinquency Status Since Acquisition	Loans	Balance (\$) ⁽¹⁾	(%) ⁽¹⁾	Rate (%)	Score	Ratio (%)	Ratio (%)
Never Delinquent	98,085	23,759,765,958	100.00	5.069	741	75.58	76.06
Total:	98,085	23,759,765,958	100.00	5.069	741	75.58	76.06

HomeReady Indicator							
Number of MortgageUnpaid UnpaidUnpaid PrincipalW.A.W.A.W.A.Of BalanceUnpaid PrincipalPrincipal BalanceW.A.Original CreditOriginal LTVOriginal CLTV							Original CLTV
HomeReady Indicator	Loans	Balance (\$) ⁽¹⁾	(%) ⁽¹⁾	Rate (%)	Score	Ratio (%)	Ratio (%)
No	93,987	22,988,670,548	96.75	5.074	742	75.52	76.01
Yes	4,098	771,095,410	3.25	4.944	721	77.15	77.69
Total:	98,085	23,759,765,958	100.00	5.069	741	75.58	76.06

Property Inspection Waiver							
Number of MortgageUnpaid UnpaidW.A.W.A.W.A.WortgagePrincipalW.A.OriginalOriginalOrtgagePrincipalBalanceMortgageCreditLTV							Original
Property Inspection Waiver	Loans	Balance (\$) ⁽¹⁾	(%) ⁽¹⁾	Rate (%)	Score	Ratio (%)	Ratio (%)
No	89,538	21,339,824,463	89.81	5.093	741	75.77	76.30
Yes	8,547	2,419,941,494	10.19	4.860	744	73.86	73.99
Total:	98,085	23,759,765,958	100.00	5.069	741	75.58	76.06



Contact Information

Barclays Capital Inc.

Securitized Products Origination

Joseph O'Doherty	(212) 528-7482	joseph.o'doherty@barcap.com
Anthony Beshara	(212) 526-7454	anthony.beshara@barclays.com
Siddharth Kaundinya	(212) 526-8177	siddharth.kaundinya@barclays.com
Masrur Islam	(212) 526-8193	masrur.islam@barclays.com
Carlos Rosario	(212) 526-3215	carlos.rosario@barclays.com
Jason Ng	(212) 320-0123	jason.s.ng@barclays.com
Sean Kearney	(212) 526-1480	sean.kearney@barclays.com

Securitized Products Structuring

Ravi Suresh ((212) 528-7144	ravi.suresh@barclays.com
---------------	----------------	--------------------------

Due Diligence

Ellen Kiernan	(212) 526-3691	ellen.kiernan@barclays.com
---------------	----------------	----------------------------

Securitized Products Syndicate Team

Brian J.Wiele	(212) 412-5780	brian.wiele@barclays.com
Sean Foley	(212) 412-5780	sean.foley@barclays.com
Natalie Bell	(212) 412-5780	natalie.xb.bell@barclays.com



Contact Information

Morgan Stanley & Co. LLC

Structured Solutions Group

Yared Yawand-Wossen	(212) 761-1973	yared.yawand-wossen@morganstanley.cc
Trevor Moffitt	(212) 761-9995	trevor.moffitt@morganstanley.com
Ethan Goldwasser	(212) 761-8201	ethan.goldwasser@morganstanley.com
Alex Zoeckler	(212) 761-7118	alex.zoeckler@morganstanley.com
Ian Ude	(212) 296-5631	ian.ude@morganstanley.com

Securitized Products Group

Sajid Zaidi	(212) 761-2461	sajid.zaidi@morganstanley.com
Christopher Schmidt	(212) 761-4480	christopher.g.schmidt@morganstanley.co
Kris Gilly	(212) 761-0873	kris.gilly@morganstanley.com
Steven Myers	(212) 761-7929	Steven.myers@morganstanley.com
Aly Kerr	(212) 761-3080	aly.kerr@morganstanley.com
Sandy Liu	(415) 576-2084	sandy.liu@morganstanley.com
Anne Lovett	(212) 761-3819	anne.lovett@morganstanley.com

Structured Products Group - Syndicate

Rachel Russell	(212) 761-2832	rachel.russell@morganstanley.com
Kenny Rosenberg	(212) 761-5357	kenny.rosenberg@morganstanley.com
Rachel Mohabir	(212) 761-2288	rachel.mohabir@morganstanley.com
Tony Giacin	(212) 761-2912	tony.giacin@morganstanley.com
Stephan Montes	(212) 761-2524	stephan.montes@morganstanley.com